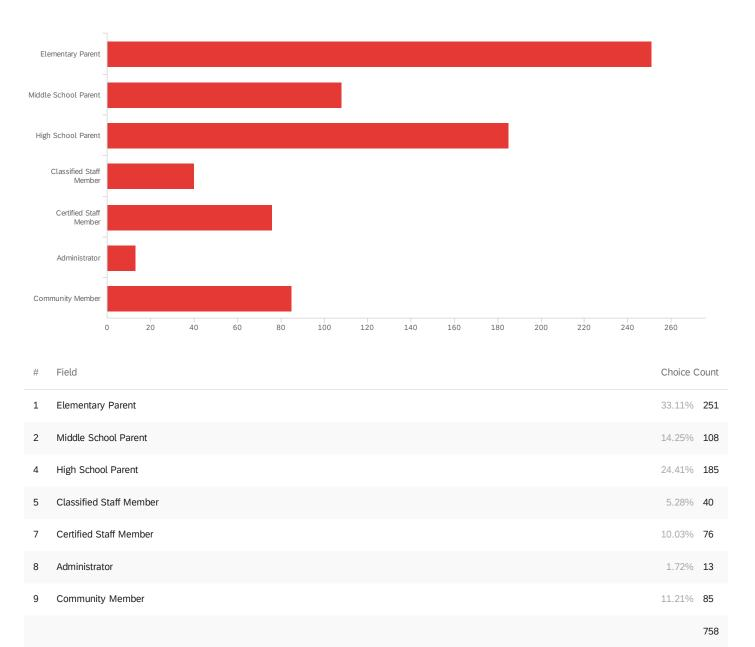
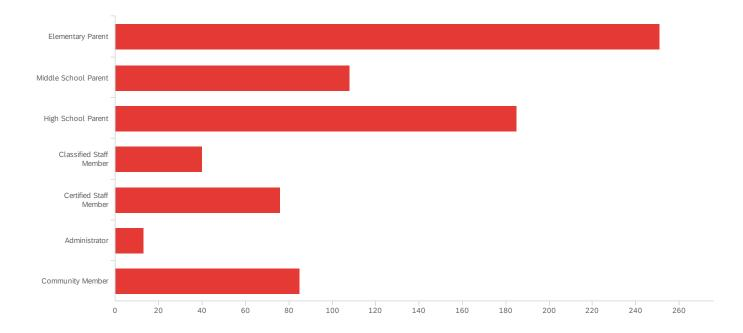
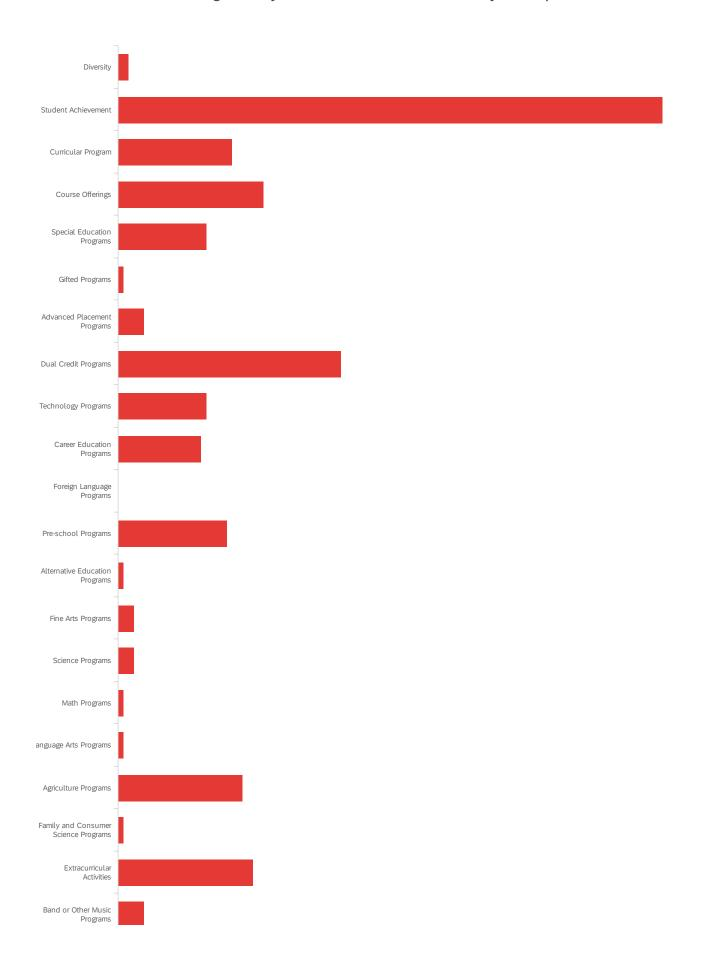
## Default Report

MSD of North Posey County November 8, 2023 9:32 AM EST

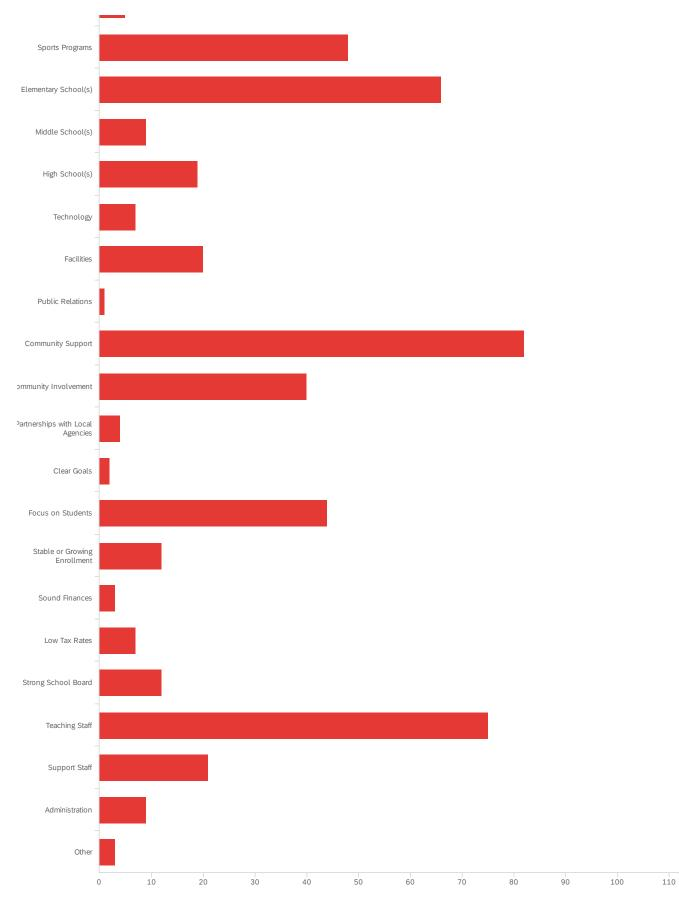
#### QID13 - Select all that apply.







A - What are the strengths of your district? Please select your top three choices.



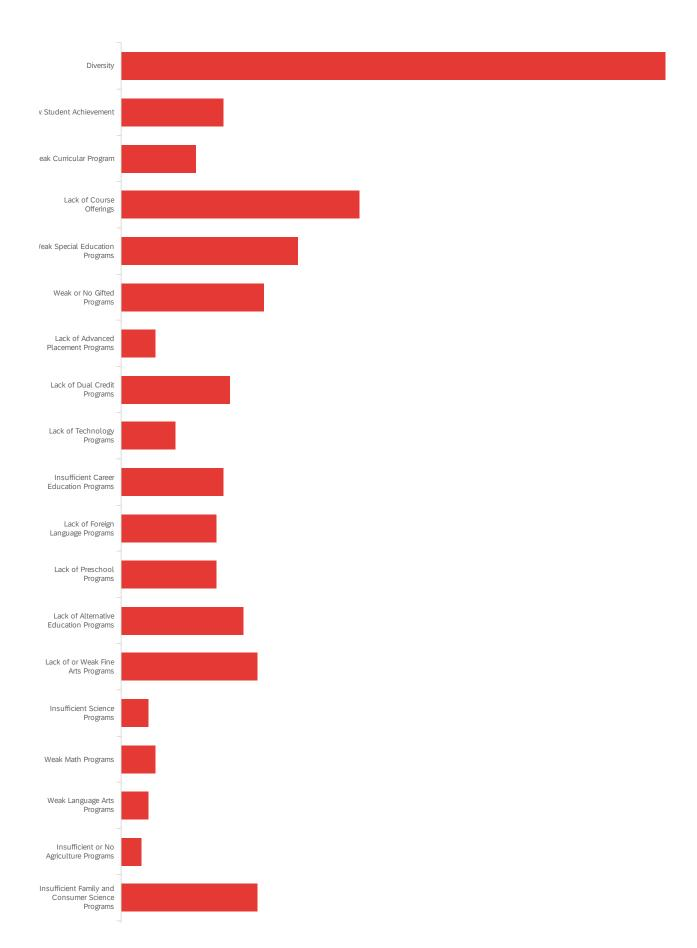
# Field

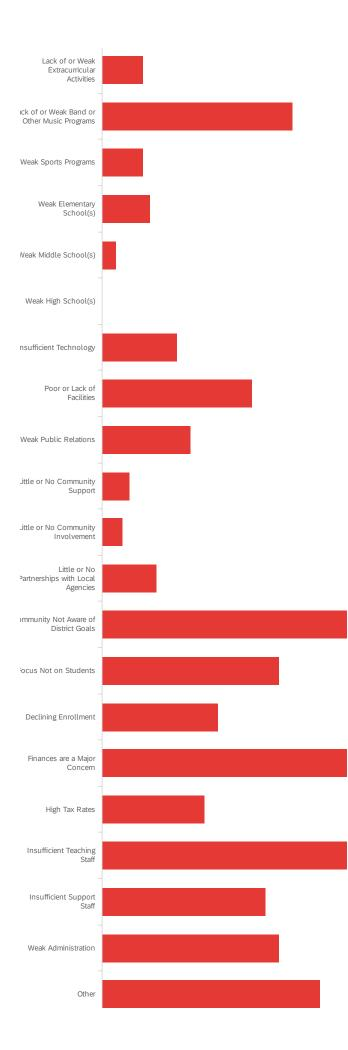
Choice Count

#	Field	Choice	Count
1	Diversity	0.24%	2
2	Student Achievement	12.71%	105
3	Curricular Program	2.66%	22
4	Course Offerings	3.39%	28
5	Special Education Programs	2.06%	17
6	Gifted Programs	0.12%	1
7	Advanced Placement Programs	0.61%	5
8	Dual Credit Programs	5.21%	43
9	Technology Programs	2.06%	17
10	Career Education Programs	1.94%	16
11	Foreign Language Programs	0.00%	0
12	Pre-school Programs	2.54%	21
13	Alternative Education Programs	0.12%	1
14	Fine Arts Programs	0.36%	3
15	Science Programs	0.36%	3
16	Math Programs	0.12%	1
17	Language Arts Programs	0.12%	1
18	Agriculture Programs	2.91%	24
19	Family and Consumer Science Programs	0.12%	1
20	Extracurricular Activities	3.15%	26
21	Band or Other Music Programs	0.61%	5
22	Sports Programs	5.81%	48
23	Elementary School(s)	7.99%	66
24	Middle School(s)	1.09%	9
25	High School(s)	2.30%	19
26	Technology	0.85%	7
27	Facilities	2.42%	20
28	Public Relations	0.12%	1

#	Field	Choice (	Count
29	Community Support	9.93%	82
30	Community Involvement	4.84%	40
31	Partnerships with Local Agencies	0.48%	4
32	Clear Goals	0.24%	2
33	Focus on Students	5.33%	44
34	Stable or Growing Enrollment	1.45%	12
35	Sound Finances	0.36%	3
36	Low Tax Rates	0.85%	7
37	Strong School Board	1.45%	12
38	Teaching Staff	9.08%	75
39	Support Staff	2.54%	21
40	Administration	1.09%	9
41	Other	0.36%	3
			826
	Showing rows 1 - 42 of 42		





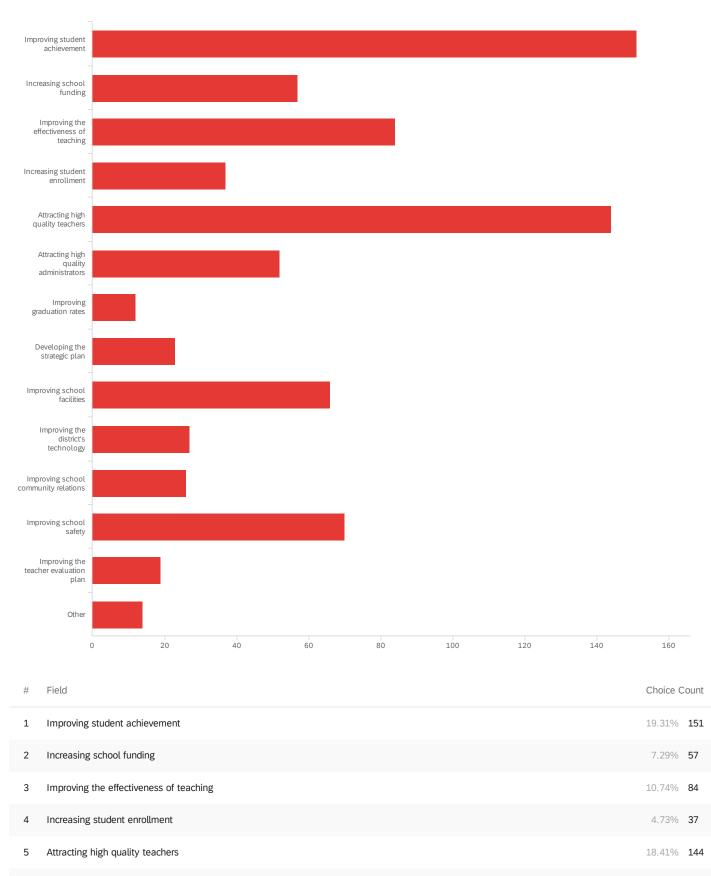


- Aicro-managing School Board									
(	0	10	20	30	40	50	60	70	80

	#	Field	Choice (	Count
	1	Diversity	11.05%	80
	2	Low Student Achievement	2.07%	15
	3	Weak Curricular Program	1.52%	11
	4	Lack of Course Offerings	4.83%	35
	5	Weak Special Education Programs	3.59%	26
	6	Weak or No Gifted Programs	2.90%	21
	7	Lack of Advanced Placement Programs	0.69%	5
	8	Lack of Dual Credit Programs	2.21%	16
	9	Lack of Technology Programs	1.10%	8
1	10	Insufficient Career Education Programs	2.07%	15
1	11	Lack of Foreign Language Programs	1.93%	14
1	12	Lack of Preschool Programs	1.93%	14
1	13	Lack of Alternative Education Programs	2.49%	18
1	14	Lack of or Weak Fine Arts Programs	2.76%	20
1	15	Insufficient Science Programs	0.55%	4
1	16	Weak Math Programs	0.69%	5
1	17	Weak Language Arts Programs	0.55%	4
1	18	Insufficient or No Agriculture Programs	0.41%	3
1	19	Insufficient Family and Consumer Science Programs	2.76%	20
2	20	Lack of or Weak Extracurricular Activities	0.83%	6
2	21	Lack of or Weak Band or Other Music Programs	3.87%	28
2	22	Weak Sports Programs	0.83%	6
2	23	Weak Elementary School(s)	0.97%	7
2	24	Weak Middle School(s)	0.28%	2
2	25	Weak High School(s)	0.00%	0

#	Field	Choice C	Count
26	Insufficient Technology	1.52%	11
27	Poor or Lack of Facilities	3.04%	22
28	Weak Public Relations	1.80%	13
29	Little or No Community Support	0.55%	4
30	Little or No Community Involvement	0.41%	3
31	Little or No Partnerships with Local Agencies	1.10%	8
32	Community Not Aware of District Goals	4.97%	36
33	Focus Not on Students	3.59%	26
34	Declining Enrollment	2.35%	17
35	Finances are a Major Concern	4.97%	36
36	High Tax Rates	2.07%	15
37	Insufficient Teaching Staff	4.97%	36
38	Insufficient Support Staff	3.31%	24
39	Weak Administration	3.59%	26
40	Other	4.42%	32
41	Micro-managing School Board	4.42%	32
			724
	Chausing source 1 42 of 42		





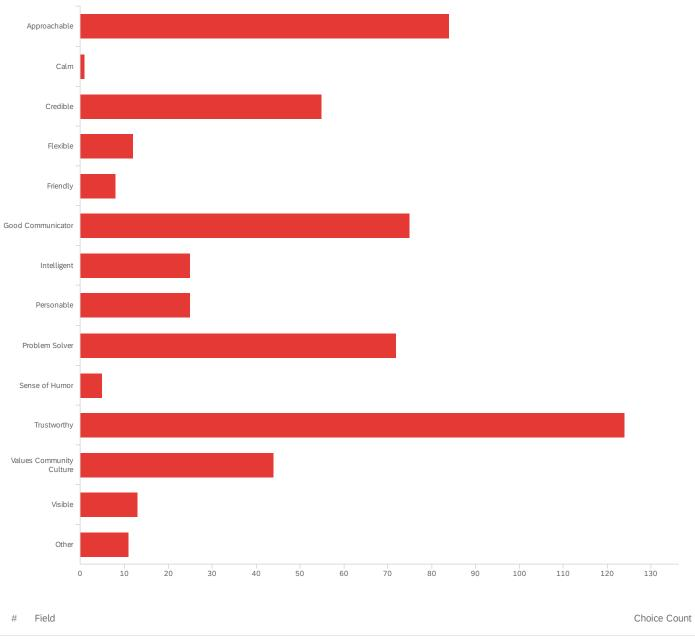
6.65% **52** 

6 Attracting high quality administrators

#	Field	Choice Co	ount
7	Improving graduation rates	1.53%	12
8	Developing the strategic plan	2.94%	23
9	Improving school facilities	8.44%	66
10	Improving the district's technology	3.45%	27
11	Improving school community relations	3.32%	26
12	Improving school safety	8.95%	70
13	Improving the teacher evaluation plan	2.43%	19
14	Other	1.79%	14
			782

D - What are the two most important personal characteristics the next superintendent

should possess? You may select only two.

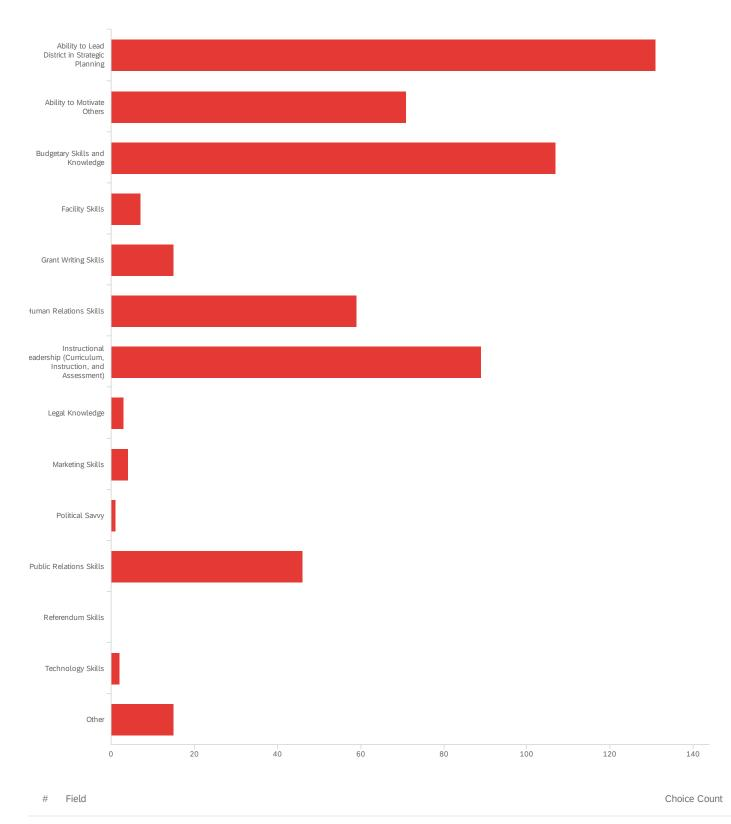


1	Approachable	15.16%	84
2	Calm	0.18%	1
3	Credible	9.93%	55
4	Flexible	2.17%	12
5	Friendly	1.44%	8
6	Good Communicator	13.54%	75

#	Field	Choice C	Count
7	Intelligent	4.51%	25
8	Personable	4.51%	25
9	Problem Solver	13.00%	72
10	Sense of Humor	0.90%	5
11	Trustworthy	22.38%	124
12	Values Community Culture	7.94%	44
13	Visible	2.35%	13
14	Other	1.99%	11
			554

F - What are the two most important professional skills the next superintendent should

possess? You may select only two.



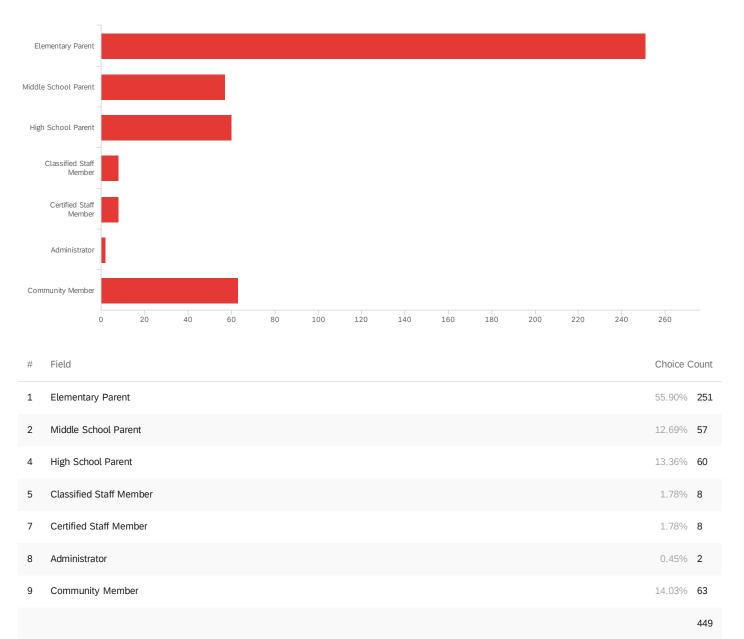
1 Ability to Lead District in Strategic Planning

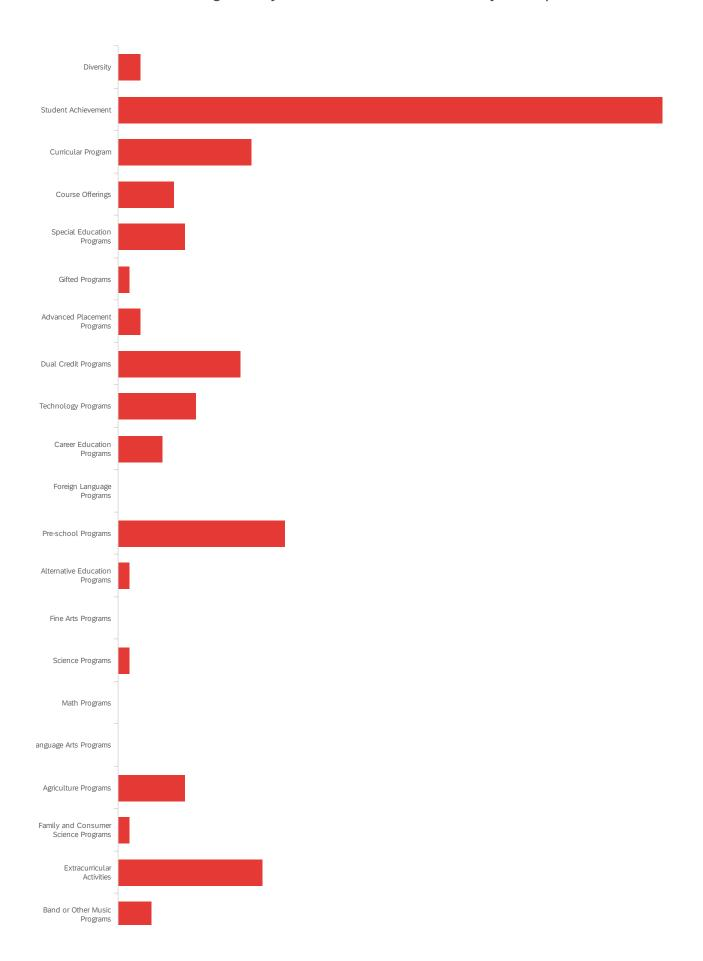
#	Field	Choice C	Count
2	Ability to Motivate Others	12.91%	71
3	Budgetary Skills and Knowledge	19.45%	107
4	Facility Skills	1.27%	7
5	Grant Writing Skills	2.73%	15
6	Human Relations Skills	10.73%	59
7	Instructional Leadership (Curriculum, Instruction, and Assessment)	16.18%	89
8	Legal Knowledge	0.55%	3
9	Marketing Skills	0.73%	4
10	Political Savvy	0.18%	1
11	Public Relations Skills	8.36%	46
12	Referendum Skills	0.00%	0
13	Technology Skills	0.36%	2
14	Other	2.73%	15
			550

# Parents of Elementary Students

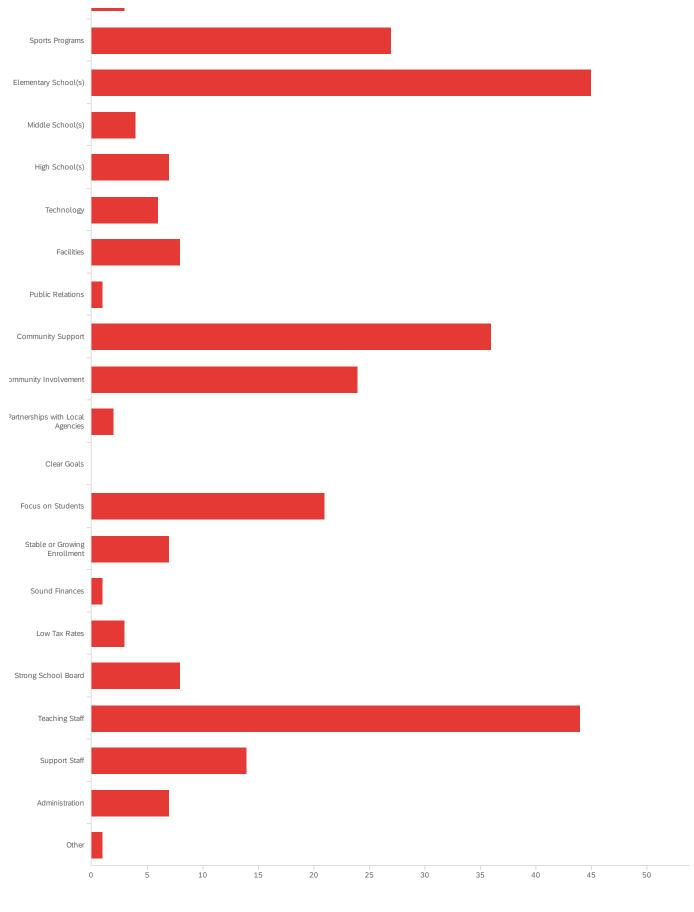
MSD of North Posey County November 8, 2023 9:38 AM EST

#### QID13 - Select all that apply.





A - What are the strengths of your district? Please select your top three choices.



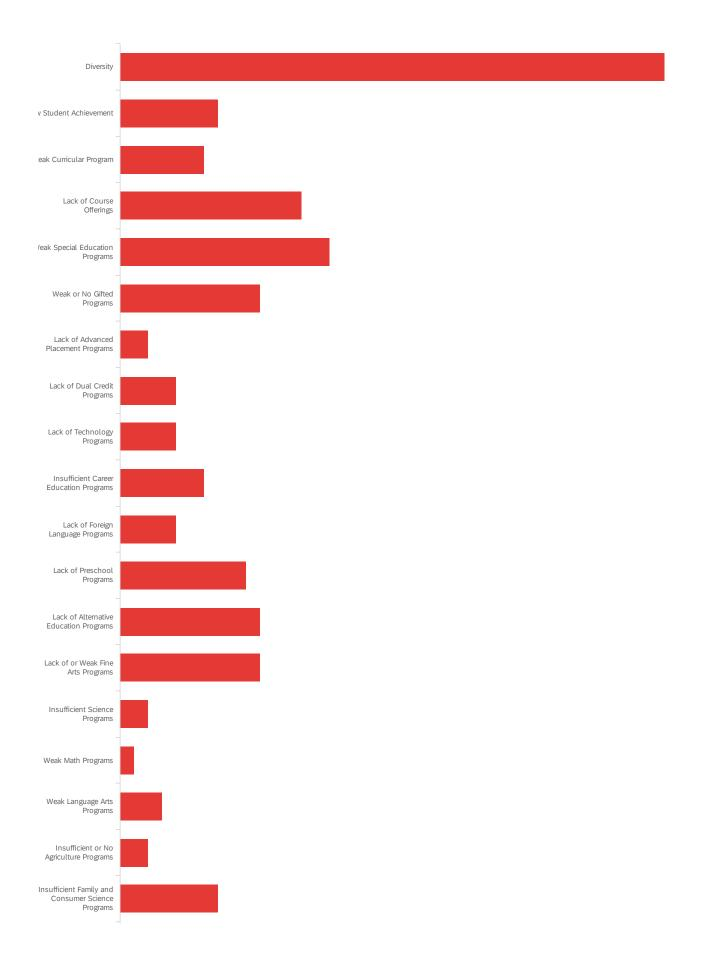
# Field

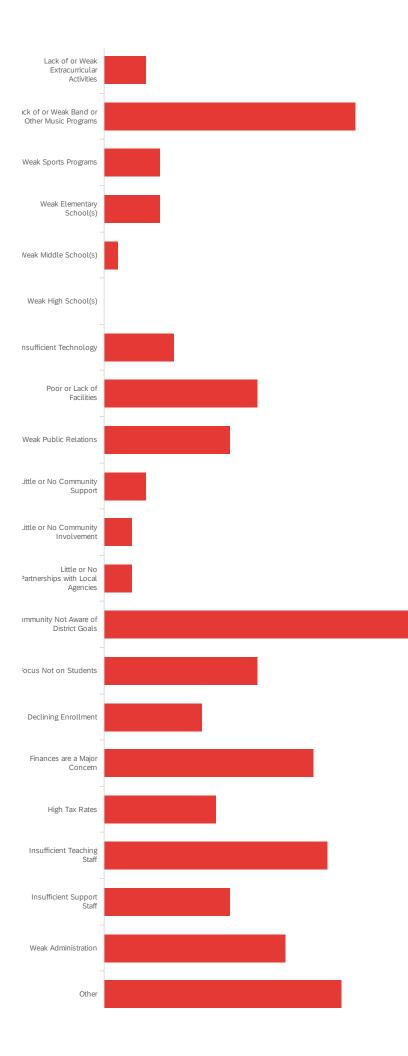
Choice Count

#	Field	Choice C	Count
1	Diversity	0.49%	2
2	Student Achievement	12.10%	49
3	Curricular Program	2.96%	12
4	Course Offerings	1.23%	5
5	Special Education Programs	1.48%	6
6	Gifted Programs	0.25%	1
7	Advanced Placement Programs	0.49%	2
8	Dual Credit Programs	2.72%	11
9	Technology Programs	1.73%	7
10	Career Education Programs	0.99%	4
11	Foreign Language Programs	0.00%	0
12	Pre-school Programs	3.70%	15
13	Alternative Education Programs	0.25%	1
14	Fine Arts Programs	0.00%	0
15	Science Programs	0.25%	1
16	Math Programs	0.00%	0
17	Language Arts Programs	0.00%	0
18	Agriculture Programs	1.48%	6
19	Family and Consumer Science Programs	0.25%	1
20	Extracurricular Activities	3.21%	13
21	Band or Other Music Programs	0.74%	3
22	Sports Programs	6.67%	27
23	Elementary School(s)	11.11%	45
24	Middle School(s)	0.99%	4
25	High School(s)	1.73%	7
26	Technology	1.48%	6
27	Facilities	1.98%	8
28	Public Relations	0.25%	1

#	Field	Choice C	Count
29	Community Support	8.89%	36
30	Community Involvement	5.93%	24
31	Partnerships with Local Agencies	0.49%	2
32	Clear Goals	0.00%	0
33	Focus on Students	5.19%	21
34	Stable or Growing Enrollment	1.73%	7
35	Sound Finances	0.25%	1
36	Low Tax Rates	0.74%	3
37	Strong School Board	1.98%	8
38	Teaching Staff	10.86%	44
39	Support Staff	3.46%	14
40	Administration	1.73%	7
41	Other	0.25%	1
			405
	Showing rows 1 - 42 of 42		

B - What are the challenges of your school district? Please select your top three choices.

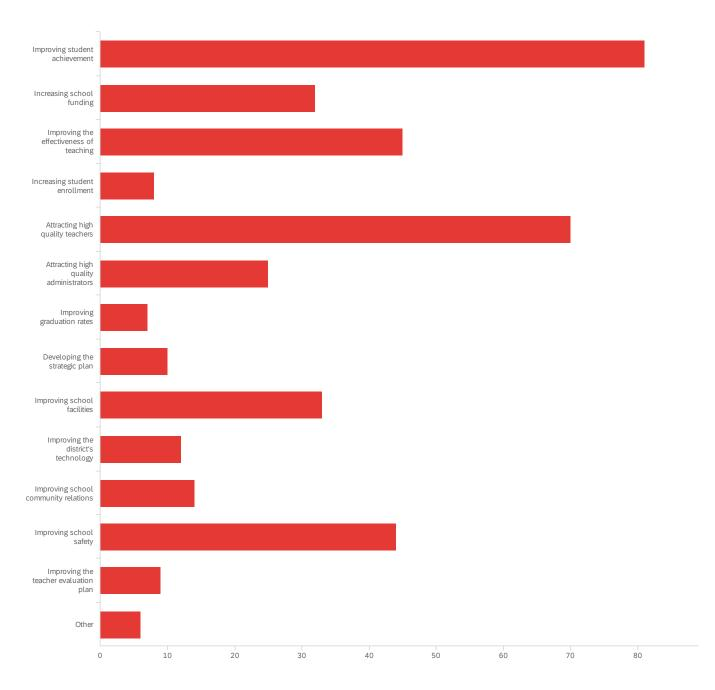




– Aicro-managing School Board									
(	0	5	10	15	20	25	30	35	40

#	Field	Choice C	Count
1	Diversity	11.24%	39
2	Low Student Achievement	2.02%	7
3	Weak Curricular Program	1.73%	6
4	Lack of Course Offerings	3.75%	13
5	Weak Special Education Programs	4.32%	15
6	Weak or No Gifted Programs	2.88%	10
7	Lack of Advanced Placement Programs	0.58%	2
8	Lack of Dual Credit Programs	1.15%	4
9	Lack of Technology Programs	1.15%	4
10	Insufficient Career Education Programs	1.73%	6
11	Lack of Foreign Language Programs	1.15%	4
12	Lack of Preschool Programs	2.59%	9
13	Lack of Alternative Education Programs	2.88%	10
14	Lack of or Weak Fine Arts Programs	2.88%	10
15	Insufficient Science Programs	0.58%	2
16	Weak Math Programs	0.29%	1
17	Weak Language Arts Programs	0.86%	3
18	Insufficient or No Agriculture Programs	0.58%	2
19	Insufficient Family and Consumer Science Programs	2.02%	7
20	Lack of or Weak Extracurricular Activities	0.86%	3
21	Lack of or Weak Band or Other Music Programs	5.19%	18
22	Weak Sports Programs	1.15%	4
23	Weak Elementary School(s)	1.15%	4
24	Weak Middle School(s)	0.29%	1
25	Weak High School(s)	0.00%	0

#	Field	Choice Co	ount
26	Insufficient Technology	1.44%	5
27	Poor or Lack of Facilities	3.17%	11
28	Weak Public Relations	2.59%	9
29	Little or No Community Support	0.86%	3
30	Little or No Community Involvement	0.58%	2
31	Little or No Partnerships with Local Agencies	0.58%	2
32	Community Not Aware of District Goals	6.92%	24
33	Focus Not on Students	3.17%	11
34	Declining Enrollment	2.02%	7
35	Finances are a Major Concern	4.32%	15
36	High Tax Rates	2.31%	8
37	Insufficient Teaching Staff	4.61%	16
38	Insufficient Support Staff	2.59%	9
39	Weak Administration	3.75%	13
40	Other	4.90%	17
41	Micro-managing School Board	3.17%	11
			347



C - What are the top three priorities for the school district?

Choice Count

1	Improving student achievement	20.45%	81
2	Increasing school funding	8.08%	32
3	Improving the effectiveness of teaching	11.36%	45
4	Increasing student enrollment	2.02%	8
5	Attracting high quality teachers	17.68%	70
6	Attracting high quality administrators	6.31%	25

Field

#

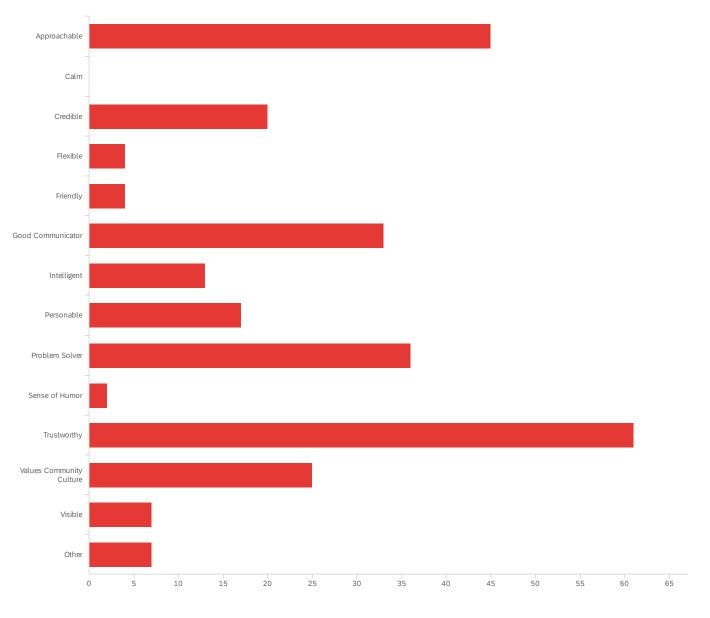
#	Field	Choice C	Count
7	Improving graduation rates	1.77%	7
8	Developing the strategic plan	2.53%	10
9	Improving school facilities	8.33%	33
10	Improving the district's technology	3.03%	12
11	Improving school community relations	3.54%	14
12	Improving school safety	11.11%	44
13	Improving the teacher evaluation plan	2.27%	9
14	Other	1.52%	6
			396

D - What are the two most important personal characteristics the next superintendent

should possess? You may select only two.

Field

#



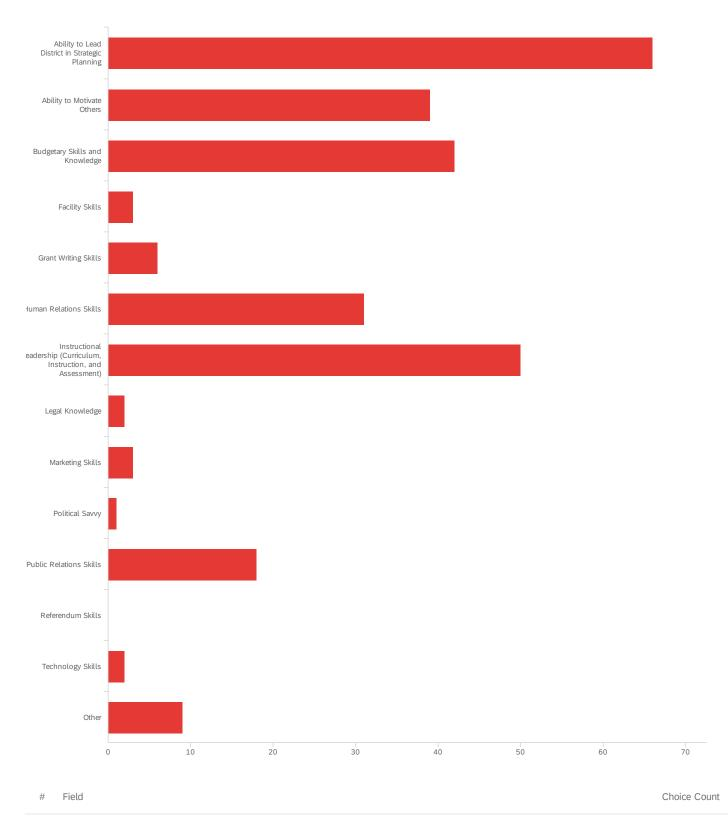
Choice	Count

1	Approachable	16.42%	45
2	Calm	0.00%	0
3	Credible	7.30%	20
4	Flexible	1.46%	4
5	Friendly	1.46%	4
6	Good Communicator	12.04%	33

#	Field	Choice (	Count
7	Intelligent	4.74%	13
8	Personable	6.20%	17
9	Problem Solver	13.14%	36
10	Sense of Humor	0.73%	2
11	Trustworthy	22.26%	61
12	Values Community Culture	9.12%	25
13	Visible	2.55%	7
14	Other	2.55%	7
			274

F - What are the two most important professional skills the next superintendent should

possess? You may select only two.

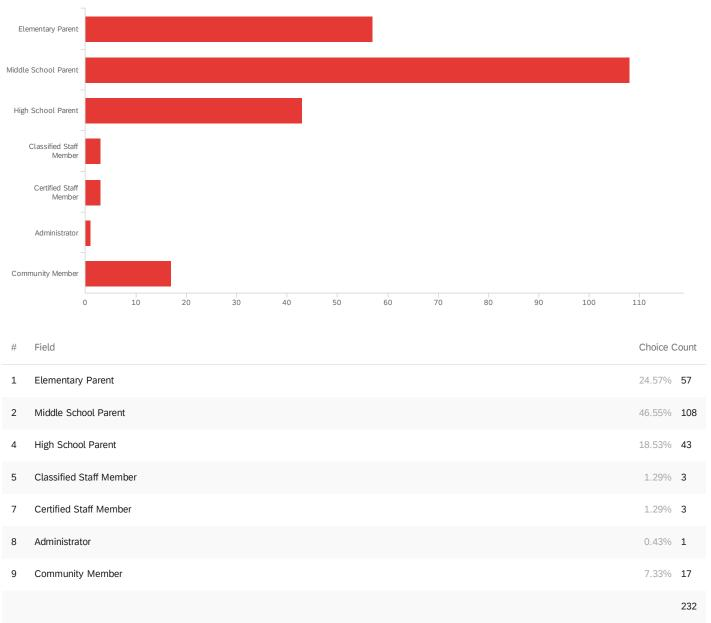


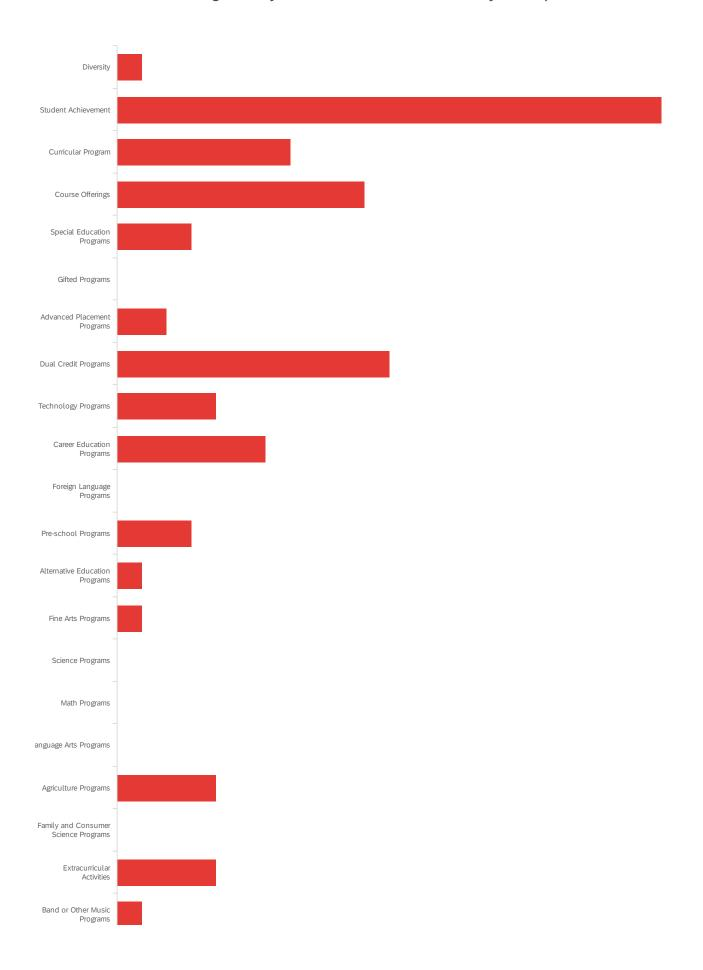
#	Field	Choice C	Count
2	Ability to Motivate Others	14.34%	39
3	Budgetary Skills and Knowledge	15.44%	42
4	Facility Skills	1.10%	3
5	Grant Writing Skills	2.21%	6
6	Human Relations Skills	11.40%	31
7	Instructional Leadership (Curriculum, Instruction, and Assessment)	18.38%	50
8	Legal Knowledge	0.74%	2
9	Marketing Skills	1.10%	3
10	Political Savvy	0.37%	1
11	Public Relations Skills	6.62%	18
12	Referendum Skills	0.00%	0
13	Technology Skills	0.74%	2
14	Other	3.31%	9
			272

## Parents of Middle School Students

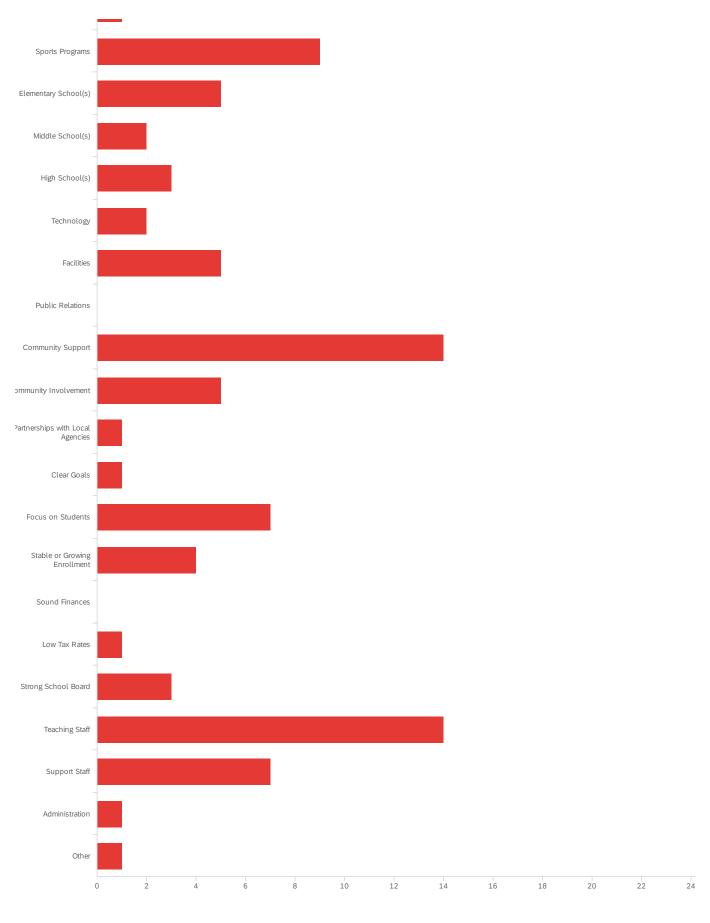
MSD of North Posey County November 8, 2023 9:44 AM EST

#### QID13 - Select all that apply.





A - What are the strengths of your district? Please select your top three choices.

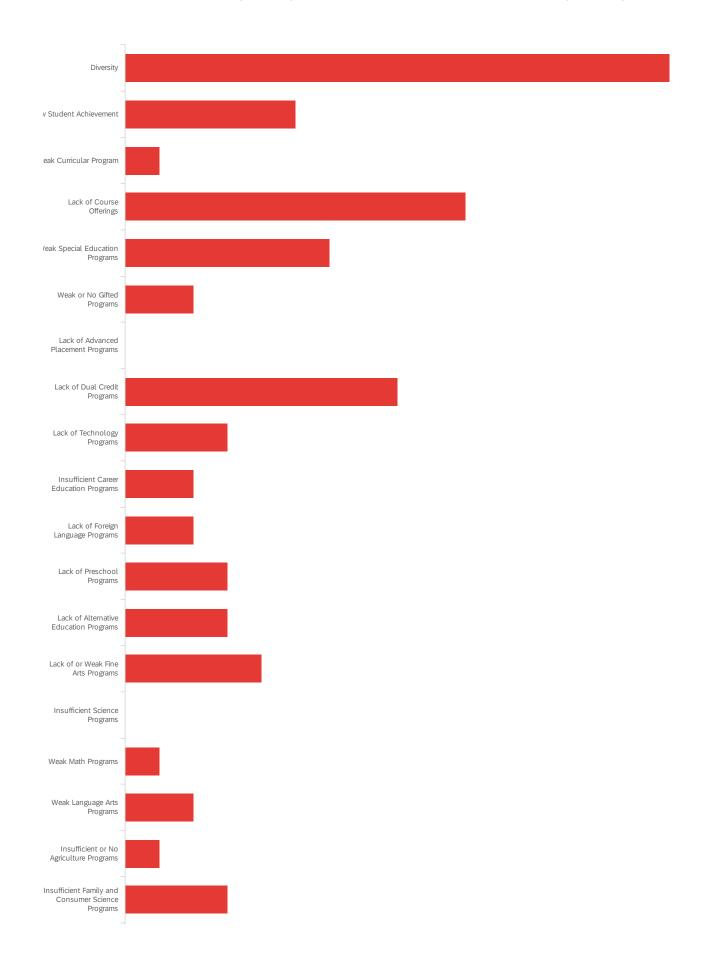


# Field

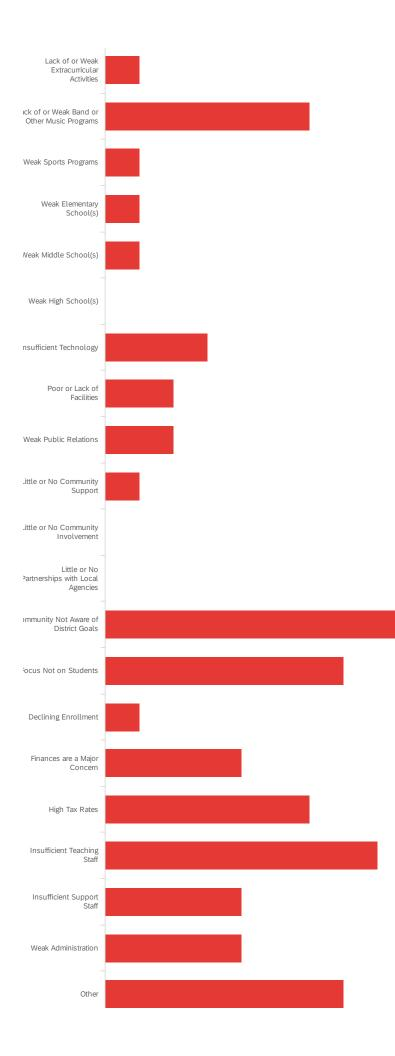
Choice Count

#	Field	Choice C	Count
1	Diversity	0.61%	1
2	Student Achievement	13.33%	22
3	Curricular Program	4.24%	7
4	Course Offerings	6.06%	10
5	Special Education Programs	1.82%	3
6	Gifted Programs	0.00%	0
7	Advanced Placement Programs	1.21%	2
8	Dual Credit Programs	6.67%	11
9	Technology Programs	2.42%	4
10	Career Education Programs	3.64%	6
11	Foreign Language Programs	0.00%	0
12	Pre-school Programs	1.82%	3
13	Alternative Education Programs	0.61%	1
14	Fine Arts Programs	0.61%	1
15	Science Programs	0.00%	0
16	Math Programs	0.00%	0
17	Language Arts Programs	0.00%	0
18	Agriculture Programs	2.42%	4
19	Family and Consumer Science Programs	0.00%	0
20	Extracurricular Activities	2.42%	4
21	Band or Other Music Programs	0.61%	1
22	Sports Programs	5.45%	9
23	Elementary School(s)	3.03%	5
24	Middle School(s)	1.21%	2
25	High School(s)	1.82%	3
26	Technology	1.21%	2
27	Facilities	3.03%	5
28	Public Relations	0.00%	0

#	Field     Choice C		Count
29	Community Support	8.48%	14
30	Community Involvement	3.03%	5
31	Partnerships with Local Agencies	0.61%	1
32	Clear Goals	0.61%	1
33	Focus on Students	4.24%	7
34	Stable or Growing Enrollment	2.42%	4
35	Sound Finances	0.00%	0
36	Low Tax Rates	0.61%	1
37	Strong School Board	1.82%	3
38	Teaching Staff	8.48%	14
39	Support Staff	4.24%	7
40	Administration	0.61%	1
41	Other	0.61%	1
			165
	Showing rows 1 - 42 of 42		



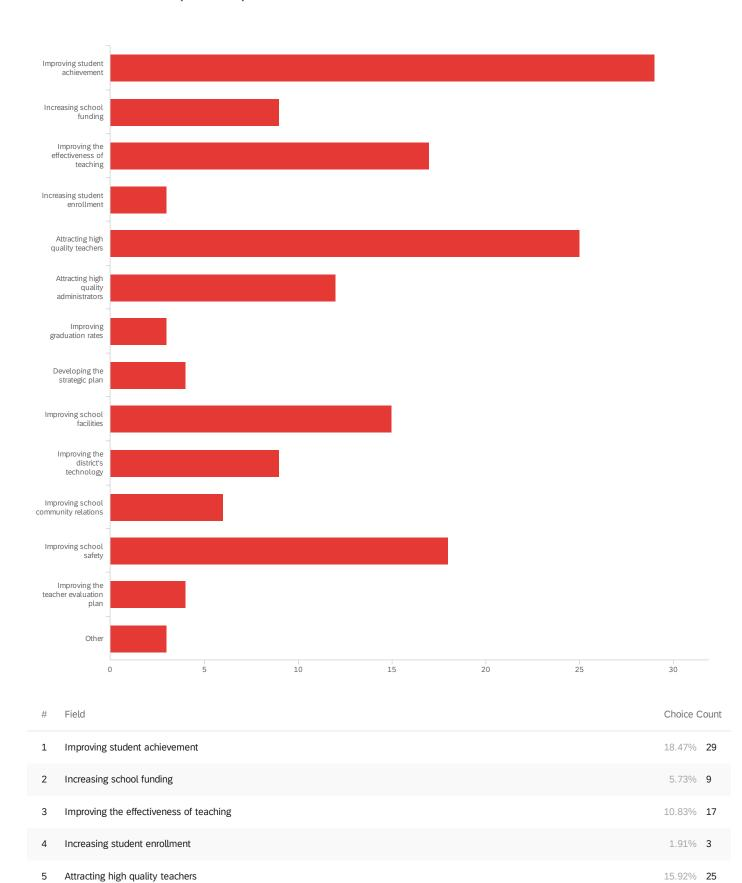
B - What are the challenges of your school district? Please select your top three choices.



- <i>I</i> icro-managing School Board									
(	0	2	4	6	8	10	12	14	16

#	Field	Choice C	Count
1	Diversity	10.96%	16
2	Low Student Achievement	3.42%	5
3	Weak Curricular Program	0.68%	1
4	Lack of Course Offerings	6.85%	10
5	Weak Special Education Programs	4.11%	6
6	Weak or No Gifted Programs	1.37%	2
7	Lack of Advanced Placement Programs	0.00%	0
8	Lack of Dual Credit Programs	5.48%	8
9	Lack of Technology Programs	2.05%	3
10	Insufficient Career Education Programs	1.37%	2
11	Lack of Foreign Language Programs	1.37%	2
12	Lack of Preschool Programs	2.05%	3
13	Lack of Alternative Education Programs	2.05%	3
14	Lack of or Weak Fine Arts Programs	2.74%	4
15	Insufficient Science Programs	0.00%	0
16	Weak Math Programs	0.68%	1
17	Weak Language Arts Programs	1.37%	2
18	Insufficient or No Agriculture Programs	0.68%	1
19	Insufficient Family and Consumer Science Programs	2.05%	3
20	Lack of or Weak Extracurricular Activities	0.68%	1
21	Lack of or Weak Band or Other Music Programs	4.11%	6
22	Weak Sports Programs	0.68%	1
23	Weak Elementary School(s)	0.68%	1
24	Weak Middle School(s)	0.68%	1
25	Weak High School(s)	0.00%	0

#	Field	Choice C	ount
26	Insufficient Technology	2.05%	3
27	Poor or Lack of Facilities	1.37%	2
28	Weak Public Relations	1.37%	2
29	Little or No Community Support	0.68%	1
30	Little or No Community Involvement	0.00%	0
31	Little or No Partnerships with Local Agencies	0.00%	0
32	Community Not Aware of District Goals	6.16%	9
33	Focus Not on Students	4.79%	7
34	Declining Enrollment	0.68%	1
35	Finances are a Major Concern	2.74%	4
36	High Tax Rates	4.11%	6
37	Insufficient Teaching Staff	5.48%	8
38	Insufficient Support Staff	2.74%	4
39	Weak Administration	2.74%	4
40	Other	4.79%	7
41	Micro-managing School Board	4.11%	6
			146



C - What are the top three priorities for the school district?

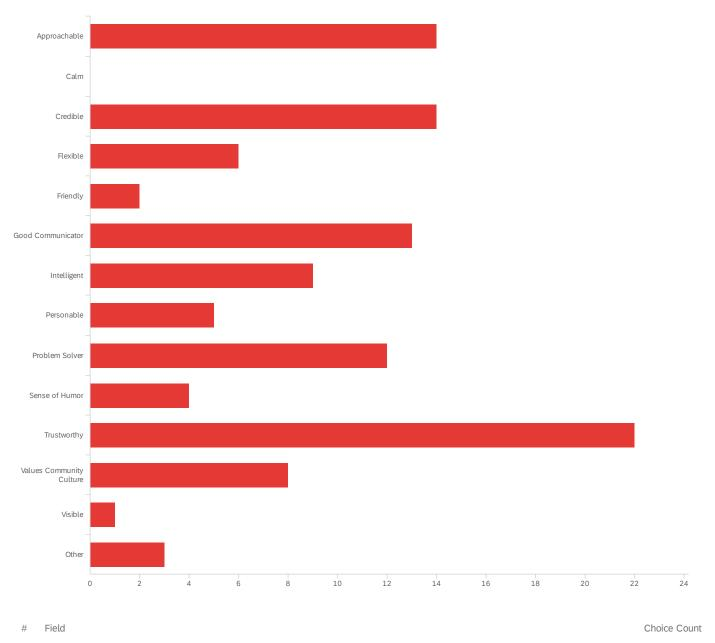
6 Attracting high quality administrators

7.64% 12

#	Field	Choice C	Count
7	Improving graduation rates	1.91%	3
8	Developing the strategic plan	2.55%	4
9	Improving school facilities	9.55%	15
10	Improving the district's technology	5.73%	9
11	Improving school community relations	3.82%	6
12	Improving school safety	11.46%	18
13	Improving the teacher evaluation plan	2.55%	4
14	Other	1.91%	3
			157

D - What are the two most important personal characteristics the next superintendent

should possess? You may select only two.

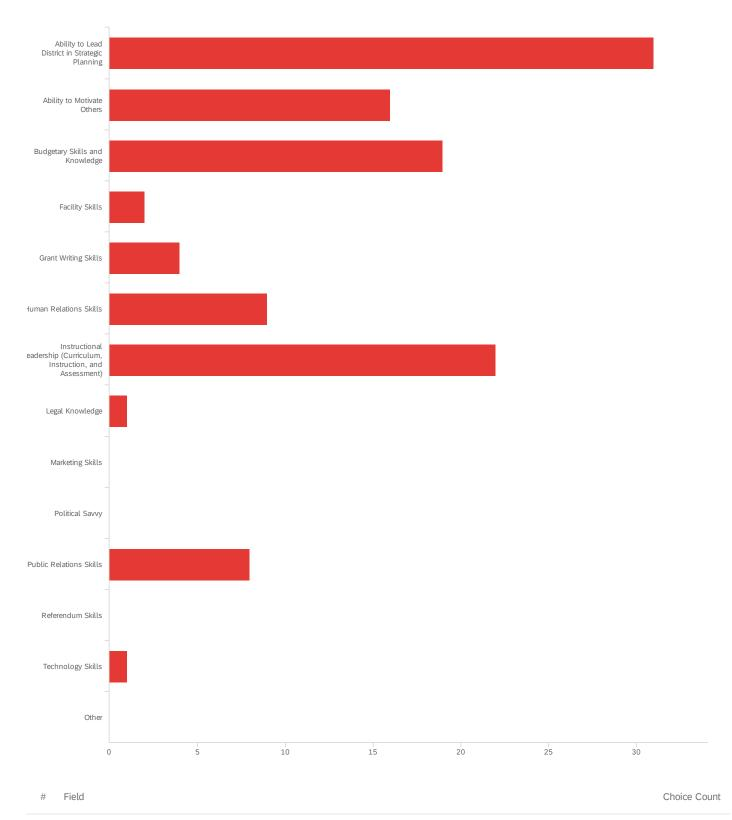


1	Approachable	12.39%	14
2	Calm	0.00%	0
3	Credible	12.39%	14
4	Flexible	5.31%	6
5	Friendly	1.77%	2
6	Good Communicator	11.50%	13

#	Field	Choice C	Count
7	Intelligent	7.96%	9
8	Personable	4.42%	5
9	Problem Solver	10.62%	12
10	Sense of Humor	3.54%	4
11	Trustworthy	19.47%	22
12	Values Community Culture	7.08%	8
13	Visible	0.88%	1
14	Other	2.65%	3
			113

F - What are the two most important professional skills the next superintendent should

possess? You may select only two.



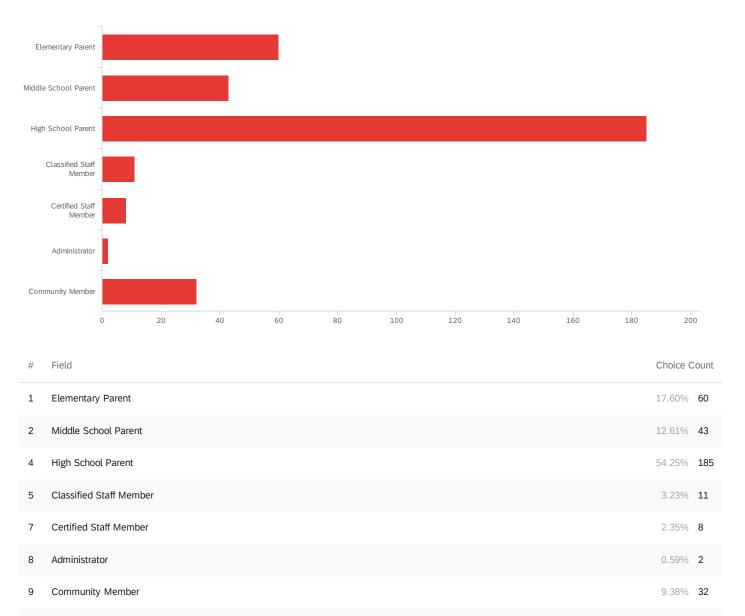
1 Ability to Lead District in Strategic Planning

#	Field	Choice C	Count
2	Ability to Motivate Others	14.16%	16
3	Budgetary Skills and Knowledge	16.81%	19
4	Facility Skills	1.77%	2
5	Grant Writing Skills	3.54%	4
6	Human Relations Skills	7.96%	9
7	Instructional Leadership (Curriculum, Instruction, and Assessment)	19.47%	22
8	Legal Knowledge	0.88%	1
9	Marketing Skills	0.00%	0
10	Political Savvy	0.00%	0
11	Public Relations Skills	7.08%	8
12	Referendum Skills	0.00%	0
13	Technology Skills	0.88%	1
14	Other	0.00%	0
			113

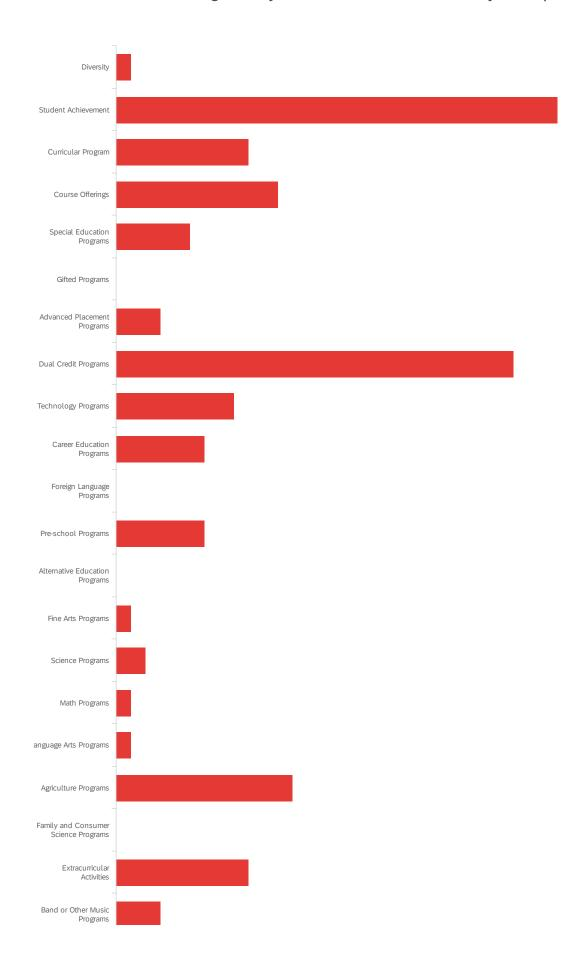
## Parents of High School Students

MSD of North Posey County November 8, 2023 9:41 AM EST

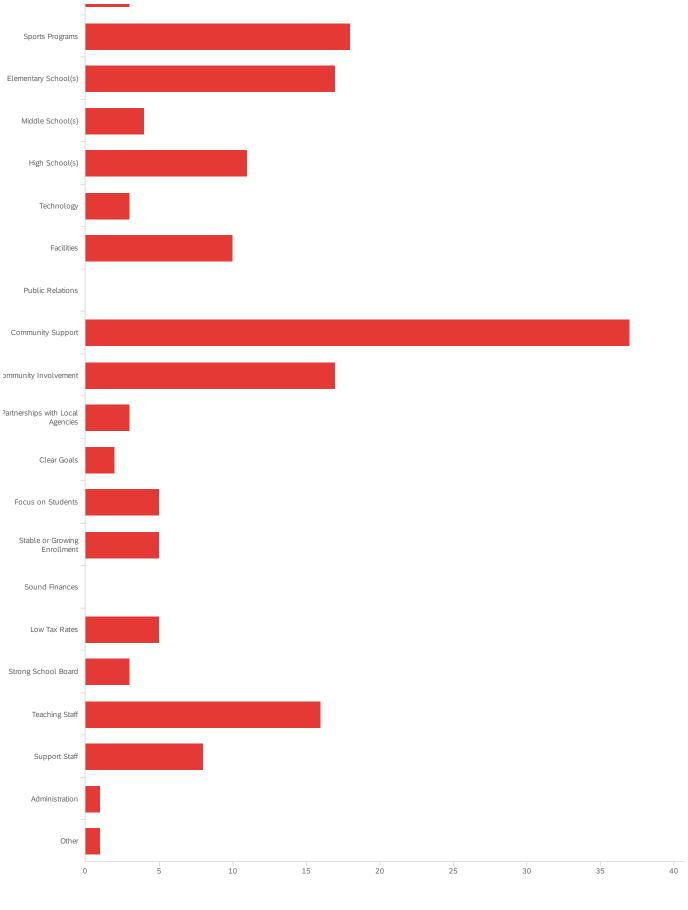
## QID13 - Select all that apply.



341



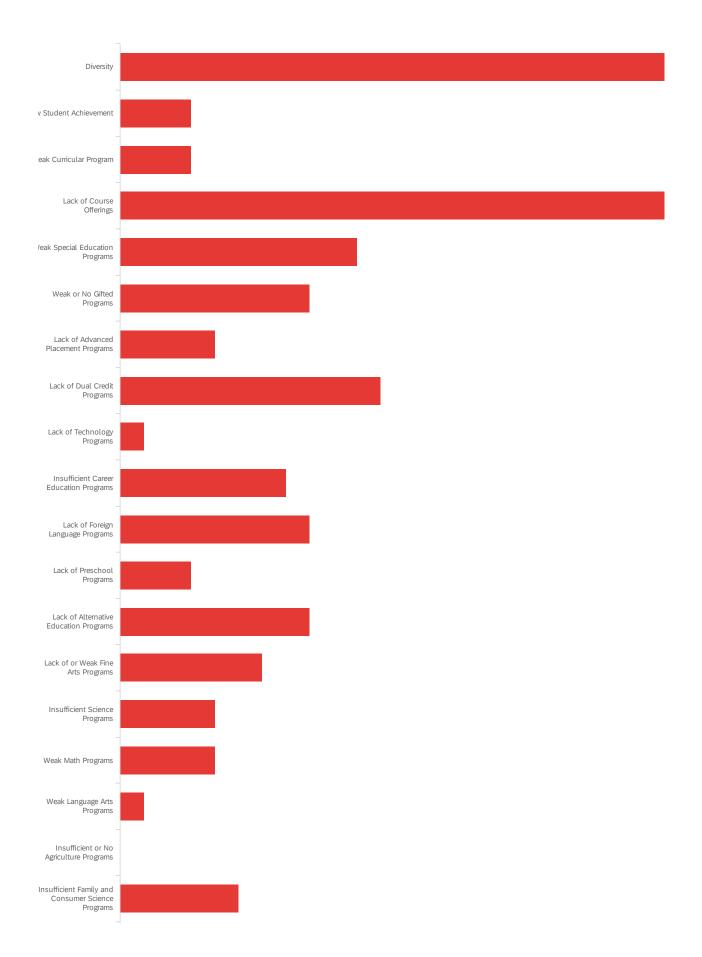
A - What are the strengths of your district? Please select your top three choices.

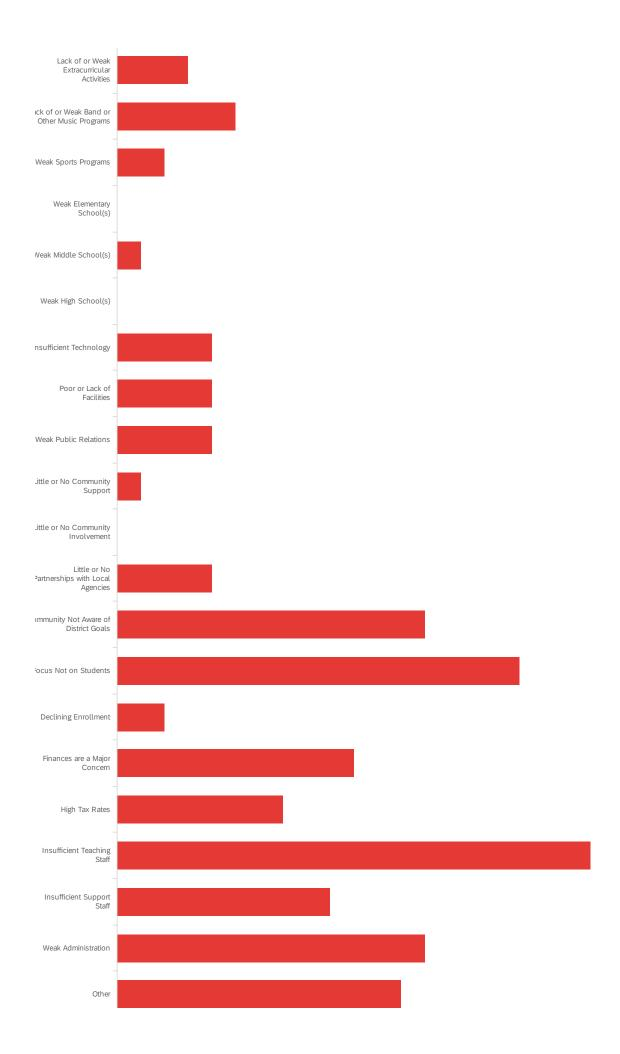


#	Field	Choice	Count
1	Diversity	0.33%	1
2	Student Achievement	9.97%	30
3	Curricular Program	2.99%	9
4	Course Offerings	3.65%	11
5	Special Education Programs	1.66%	5
6	Gifted Programs	0.00%	0
7	Advanced Placement Programs	1.00%	3
8	Dual Credit Programs	8.97%	27
9	Technology Programs	2.66%	8
10	Career Education Programs	1.99%	6
11	Foreign Language Programs	0.00%	0
12	Pre-school Programs	1.99%	6
13	Alternative Education Programs	0.00%	0
14	Fine Arts Programs	0.33%	1
15	Science Programs	0.66%	2
16	Math Programs	0.33%	1
17	Language Arts Programs	0.33%	1
18	Agriculture Programs	3.99%	12
19	Family and Consumer Science Programs	0.00%	0
20	Extracurricular Activities	2.99%	9
21	Band or Other Music Programs	1.00%	3
22	Sports Programs	5.98%	18
23	Elementary School(s)	5.65%	17
24	Middle School(s)	1.33%	4
25	High School(s)	3.65%	11
26	Technology	1.00%	3
27	Facilities	3.32%	10
28	Public Relations	0.00%	0

#	Field	Choice (	Count
29	Community Support	12.29%	37
30	Community Involvement	5.65%	17
31	Partnerships with Local Agencies	1.00%	3
32	Clear Goals	0.66%	2
33	Focus on Students	1.66%	5
34	Stable or Growing Enrollment	1.66%	5
35	Sound Finances	0.00%	0
36	Low Tax Rates	1.66%	5
37	Strong School Board	1.00%	3
38	Teaching Staff	5.32%	16
39	Support Staff	2.66%	8
40	Administration	0.33%	1
41	Other	0.33%	1
			301
	Showing rows $1 - 42$ of $42$		

B - What are the challenges of your school district? Please select your top three choices.



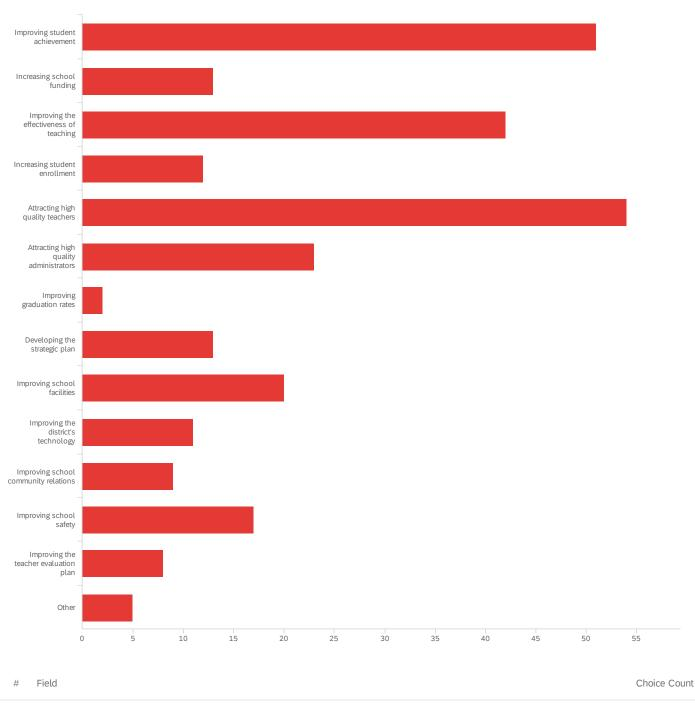


- Aicro-managing School Board													
	0	2	4	6	8	10	12	14	16	18	20	22	24

#	Field	Choi Cou	
1	Diversity	8.33%	23
2	Low Student Achievement	1.09%	3
3	Weak Curricular Program	1.09%	3
4	Lack of Course Offerings	8.33%	23
5	Weak Special Education Programs	3.62%	10
6	Weak or No Gifted Programs	2.90%	8
7	Lack of Advanced Placement Programs	1.45%	4
8	Lack of Dual Credit Programs	3.99%	11
9	Lack of Technology Programs	0.36%	1
10	Insufficient Career Education Programs	2.54%	7
11	Lack of Foreign Language Programs	2.90%	8
12	Lack of Preschool Programs	1.09%	3
13	Lack of Alternative Education Programs	2.90%	8
14	Lack of or Weak Fine Arts Programs	2.17%	6
15	Insufficient Science Programs	1.45%	4
16	Weak Math Programs	1.45%	4
17	Weak Language Arts Programs	0.36%	1
18	Insufficient or No Agriculture Programs	0.00%	0
19	Insufficient Family and Consumer Science Programs	1.81%	5
20	Lack of or Weak Extracurricular Activities	1.09%	3
21	Lack of or Weak Band or Other Music Programs	1.81%	5
22	Weak Sports Programs	0.72%	2
23	Weak Elementary School(s)	0.00%	0
24	Weak Middle School(s)	0.36%	1
25	Weak High School(s)	0.00%	0

#	Field	Choi Cou	
26	Insufficient Technology	1.45%	4
27	Poor or Lack of Facilities	1.45%	4
28	Weak Public Relations	1.45%	4
29	Little or No Community Support	0.36%	1
30	Little or No Community Involvement	0.00%	0
31	Little or No Partnerships with Local Agencies	1.45%	4
32	Community Not Aware of District Goals	4.71%	13
33	Focus Not on Students	6.16%	17
34	Declining Enrollment	0.72%	2
35	Finances are a Major Concern	3.62%	10
36	High Tax Rates	2.54%	7
37	Insufficient Teaching Staff	7.25%	20
38	Insufficient Support Staff	3.26%	9
39	Weak Administration	4.71%	13
40	Other	4.35%	12
41	Micro-managing School Board	4.71%	13
			276
	Showing rows $1 - 42$ of $42$		



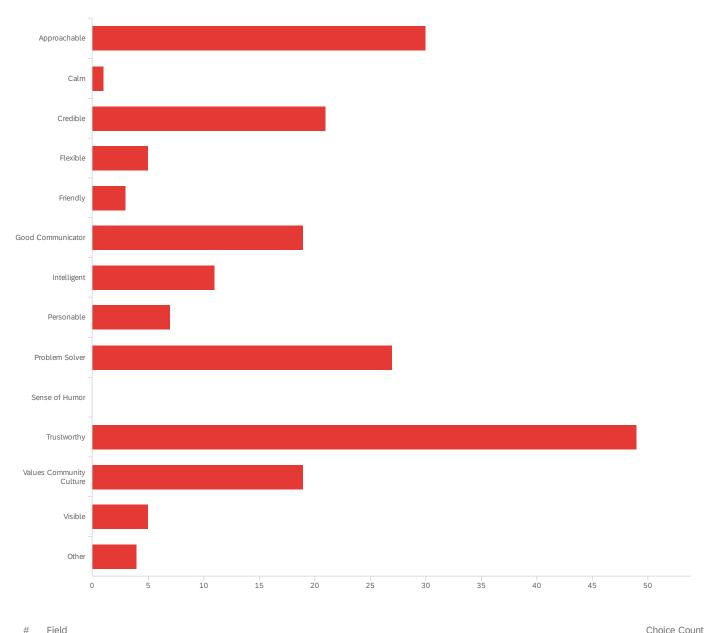


1	Improving student achievement	18.21%	51
2	Increasing school funding	4.64%	13
3	Improving the effectiveness of teaching	15.00%	42
4	Increasing student enrollment	4.29%	12
5	Attracting high quality teachers	19.29%	54
6	Attracting high quality administrators	8.21%	23

#	Field	Choice C	Count
7	Improving graduation rates	0.71%	2
8	Developing the strategic plan	4.64%	13
9	Improving school facilities	7.14%	20
10	Improving the district's technology	3.93%	11
11	Improving school community relations	3.21%	9
12	Improving school safety	6.07%	17
13	Improving the teacher evaluation plan	2.86%	8
14	Other	1.79%	5
			280

D - What are the two most important personal characteristics the next superintendent

should possess? You may select only two.

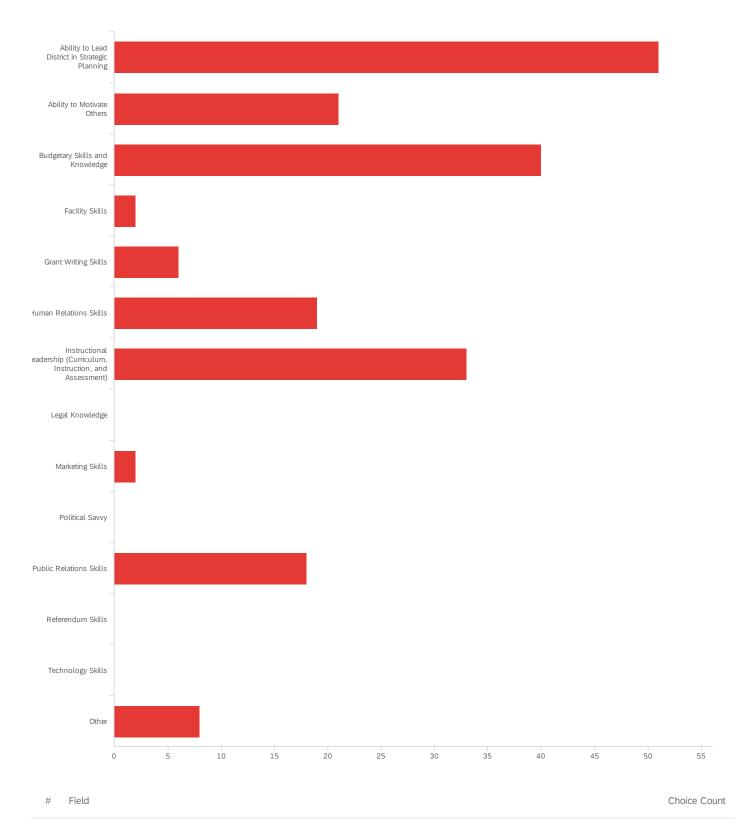


#	Γιεία	Choice C	Jount
1	Approachable	14.93%	30
2	Calm	0.50%	1
3	Credible	10.45%	21
4	Flexible	2.49%	5
5	Friendly	1.49%	3
6	Good Communicator	9.45%	19

#	Field	Choice C	Count
7	Intelligent	5.47%	11
8	Personable	3.48%	7
9	Problem Solver	13.43%	27
10	Sense of Humor	0.00%	0
11	Trustworthy	24.38%	49
12	Values Community Culture	9.45%	19
13	Visible	2.49%	5
14	Other	1.99%	4
			201

F - What are the two most important professional skills the next superintendent should

possess? You may select only two.



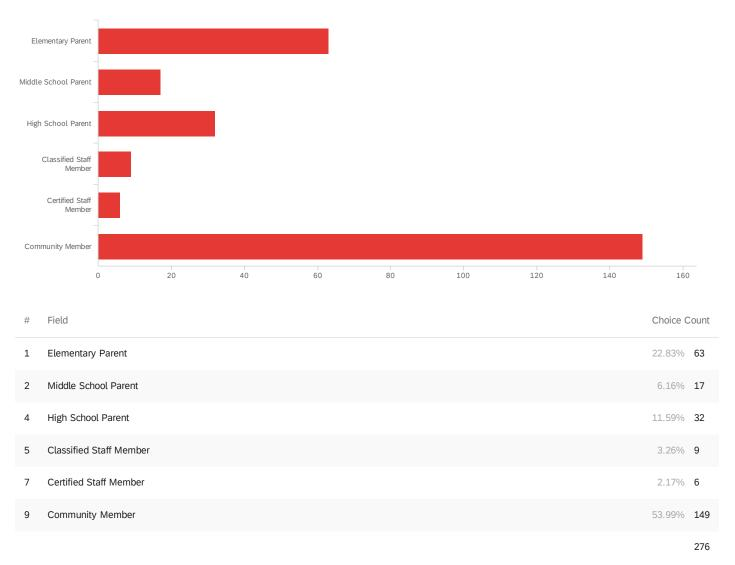
1 Ability to Lead District in Strategic Planning

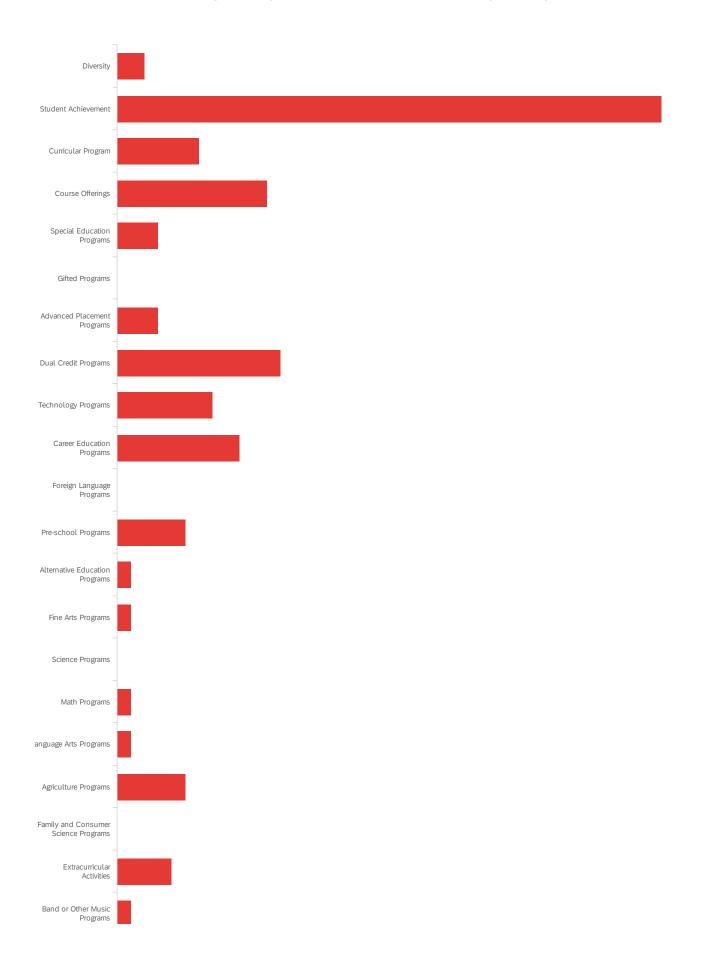
#	Field	Choice C	Count
2	Ability to Motivate Others	10.50%	21
3	Budgetary Skills and Knowledge	20.00%	40
4	Facility Skills	1.00%	2
5	Grant Writing Skills	3.00%	6
6	Human Relations Skills	9.50%	19
7	Instructional Leadership (Curriculum, Instruction, and Assessment)	16.50%	33
8	Legal Knowledge	0.00%	0
9	Marketing Skills	1.00%	2
10	Political Savvy	0.00%	0
11	Public Relations Skills	9.00%	18
12	Referendum Skills	0.00%	0
13	Technology Skills	0.00%	0
14	Other	4.00%	8
			200

## **Community Members**

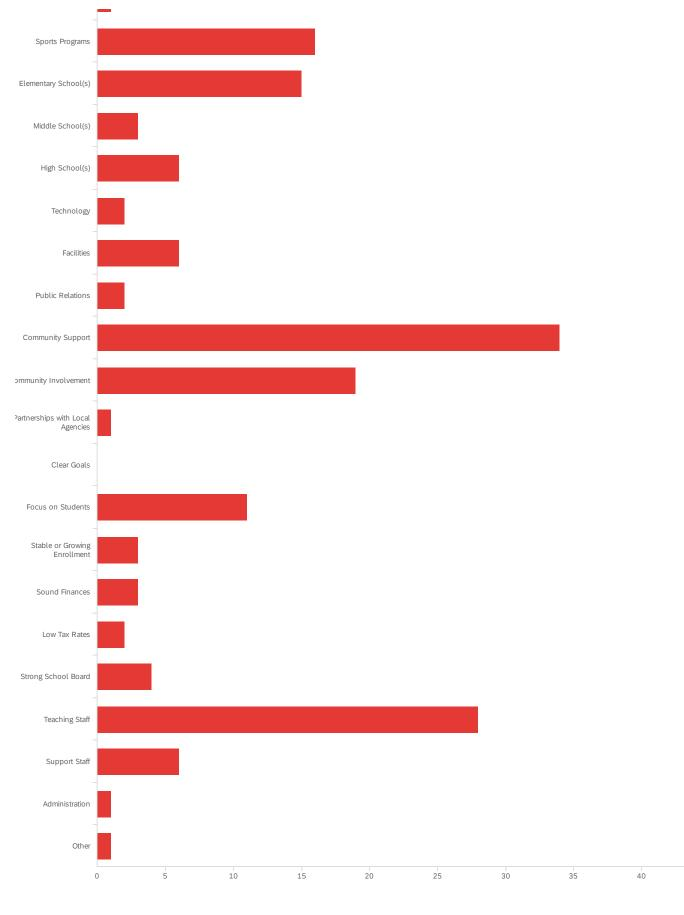
MSD of North Posey County November 8, 2023 9:14 AM EST

## QID13 - Select all that apply.





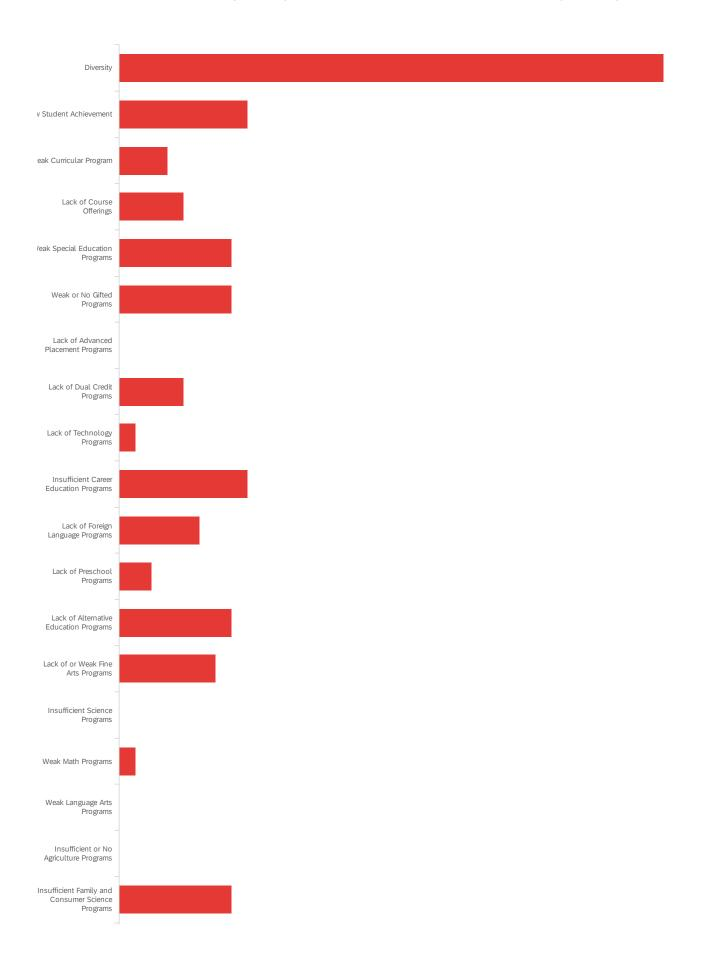
A - What are the strengths of your district? Please select your top three choices.

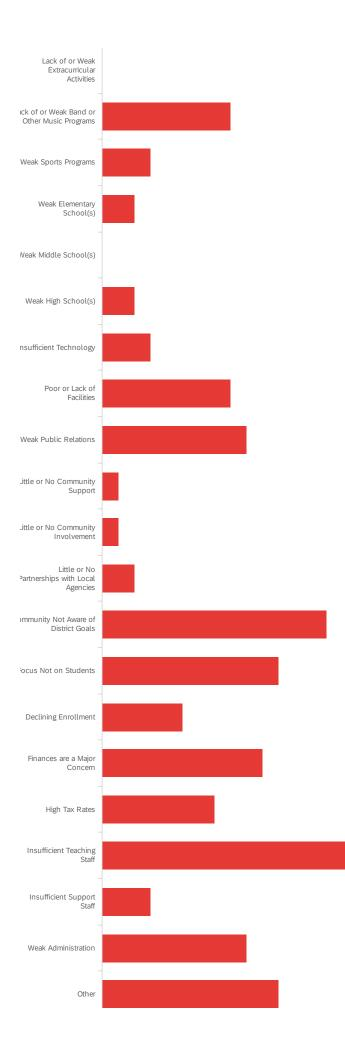


1Diversity0.73% (2Student Achievement14.55% (3Curicular Program2.19% (4Course Offerings4.00% (5Special Education Programs1.09% (6Gifted Programs0.00% (7Advanced Placement Programs1.09% (8Dual Credit Programs1.09% (9Technology Programs2.55% (10Career Education Programs3.27% (11Foreign Language Programs0.00% (12Pre-school Programs1.82% (13Alternative Education Programs0.36% (14Fine Arts Programs0.36% (	unt
3Curicular Program2.1%4Course Offerings4.00%5Special Education Programs1.09%6Gifted Programs0.00%7Advanced Placement Programs1.09%8Dual Credit Programs4.36%9Technology Programs2.55%10Career Education Programs3.27%11Foreign Language Programs0.00%12Pre-school Programs1.82%13Alternative Education Programs0.36%	2
4Course Offerings4.00%5Special Education Programs1.09%6Gifted Programs0.00%7Advanced Placement Programs1.09%8Dual Credit Programs4.36%9Technology Programs2.55%10Career Education Programs3.27%11Foreign Language Programs0.00%12Pre-school Programs1.82%13Atternative Education Programs0.36%	10
5Special Education Programs1.0%6Gifted Programs0.00%7Advanced Placement Programs1.0%8Dual Credit Programs4.36%9Technology Programs2.55%10Career Education Programs3.27%11Foreign Language Programs0.00%12Pre-school Programs1.82%13Atternative Education Programs0.36%	3
6Gifted Programs0.00%7Advanced Placement Programs1.09%8Dual Credit Programs4.36%9Technology Programs2.55%10Career Education Programs3.27%11Foreign Language Programs0.00%12Pre-school Programs1.82%13Atternative Education Programs0.36%	11
7Advanced Placement Programs1.09%8Dual Credit Programs4.36%9Technology Programs2.55%10Career Education Programs3.27%11Foreign Language Programs0.00%12Pre-school Programs1.82%13Alternative Education Programs0.36%	3
8Dual Credit Programs4.36%9Technology Programs2.55%10Career Education Programs3.27%11Foreign Language Programs0.00%12Pre-school Programs1.82%13Alternative Education Programs0.36%	)
9Technology Programs2.55%10Career Education Programs3.27%11Foreign Language Programs0.00%12Pre-school Programs1.82%13Alternative Education Programs0.36%	3
10Career Education Programs3.27%11Foreign Language Programs0.00%12Pre-school Programs1.82%13Alternative Education Programs0.36%	12
11Foreign Language Programs0.00%12Pre-school Programs1.82%13Alternative Education Programs0.36%	7
12Pre-school Programs1.82%13Alternative Education Programs0.36%	÷
13       Alternative Education Programs       0.36%	)
	5
14 Fine Arts Programs 0.36%	L
	L
15     Science Programs     0.00%	)
16Math Programs0.36%	L
17Language Arts Programs0.36%	L
18     Agriculture Programs     1.82%	5
19       Family and Consumer Science Programs       0.00%	)
20 Extracurricular Activities   1.45%	l
21       Band or Other Music Programs       0.36%	L
22 Sports Programs 5.82%	16
23 Elementary School(s) 5.45%	15
24 Middle School(s) 1.09%	3
25 High School(s) 2.18%	3
26 Technology 0.73%	2
27 Facilities 2.18%	5
28 Public Relations 0.73%	2

#	Field	Choice C	Count
29	Community Support	12.36%	34
30	Community Involvement	6.91%	19
31	Partnerships with Local Agencies	0.36%	1
32	Clear Goals	0.00%	0
33	Focus on Students	4.00%	11
34	Stable or Growing Enrollment	1.09%	3
35	Sound Finances	1.09%	3
36	Low Tax Rates	0.73%	2
37	Strong School Board	1.45%	4
38	Teaching Staff	10.18%	28
39	Support Staff	2.18%	6
40	Administration	0.36%	1
41	Other	0.36%	1
			275
	Showing rows $1 - 42$ of $42$		

B - What are the challenges of your school district? Please select your top three choices.



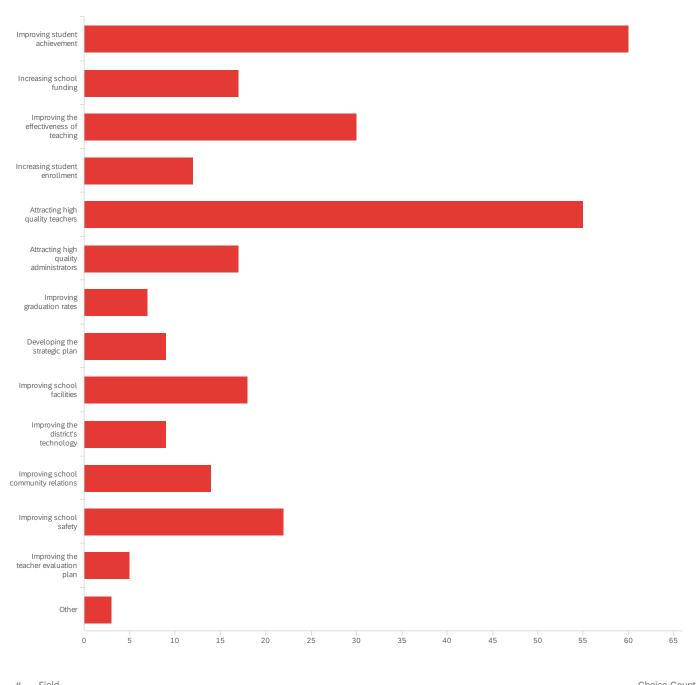


/licro-managing School Board								
(	0	5	10	15	20	25	30	35

#	Field	Choice C	Count
1	Diversity	13.93%	34
2	Low Student Achievement	3.28%	8
3	Weak Curricular Program	1.23%	3
4	Lack of Course Offerings	1.64%	4
5	Weak Special Education Programs	2.87%	7
6	Weak or No Gifted Programs	2.87%	7
7	Lack of Advanced Placement Programs	0.00%	0
8	Lack of Dual Credit Programs	1.64%	4
9	Lack of Technology Programs	0.41%	1
10	Insufficient Career Education Programs	3.28%	8
11	Lack of Foreign Language Programs	2.05%	5
12	Lack of Preschool Programs	0.82%	2
13	Lack of Alternative Education Programs	2.87%	7
14	Lack of or Weak Fine Arts Programs	2.46%	6
15	Insufficient Science Programs	0.00%	0
16	Weak Math Programs	0.41%	1
17	Weak Language Arts Programs	0.00%	0
18	Insufficient or No Agriculture Programs	0.00%	0
19	Insufficient Family and Consumer Science Programs	2.87%	7
20	Lack of or Weak Extracurricular Activities	0.00%	0
21	Lack of or Weak Band or Other Music Programs	3.28%	8
22	Weak Sports Programs	1.23%	3
23	Weak Elementary School(s)	0.82%	2
24	Weak Middle School(s)	0.00%	0
25	Weak High School(s)	0.82%	2

#	Field	Choice C	Count
26	Insufficient Technology	1.23%	3
27	Poor or Lack of Facilities	3.28%	8
28	Weak Public Relations	3.69%	9
29	Little or No Community Support	0.41%	1
30	Little or No Community Involvement	0.41%	1
31	Little or No Partnerships with Local Agencies	0.82%	2
32	Community Not Aware of District Goals	5.74%	14
33	Focus Not on Students	4.51%	11
34	Declining Enrollment	2.05%	5
35	Finances are a Major Concern	4.10%	10
36	High Tax Rates	2.87%	7
37	Insufficient Teaching Staff	6.56%	16
38	Insufficient Support Staff	1.23%	3
39	Weak Administration	3.69%	9
40	Other	4.51%	11
41	Micro-managing School Board	6.15%	15
			244



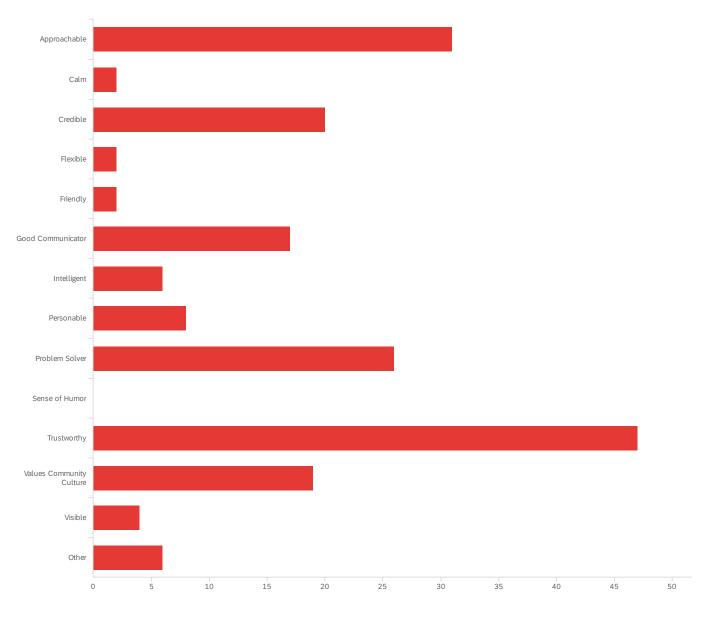


#	Field	Choice Count
1	Improving student achievement	21.58% 60
2	Increasing school funding	6.12% <b>17</b>
3	Improving the effectiveness of teaching	10.79% <b>30</b>
4	Increasing student enrollment	4.32% <b>12</b>
5	Attracting high quality teachers	19.78% 55
6	Attracting high quality administrators	6.12% <b>17</b>

#	Field	Choice C	Count
7	Improving graduation rates	2.52%	7
8	Developing the strategic plan	3.24%	9
9	Improving school facilities	6.47%	18
10	Improving the district's technology	3.24%	9
11	Improving school community relations	5.04%	14
12	Improving school safety	7.91%	22
13	Improving the teacher evaluation plan	1.80%	5
14	Other	1.08%	3
			278

D - What are the two most important personal characteristics the next superintendent

should possess? You may select only two.

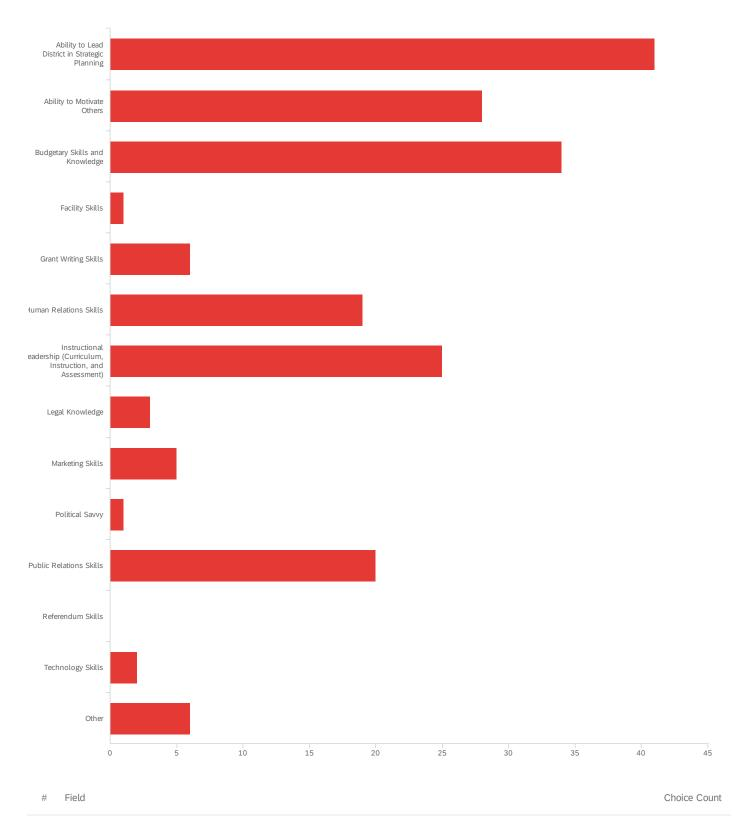


#	Field	Choice C	Count
1	Approachable	16.32%	31
2	Calm	1.05%	2
3	Credible	10.53%	20
4	Flexible	1.05%	2
5	Friendly	1.05%	2
6	Good Communicator	8.95%	17

#	Field	Choice C	Count
7	Intelligent	3.16%	6
8	Personable	4.21%	8
9	Problem Solver	13.68%	26
10	Sense of Humor	0.00%	0
11	Trustworthy	24.74%	47
12	Values Community Culture	10.00%	19
13	Visible	2.11%	4
14	Other	3.16%	6
			190

F - What are the two most important professional skills the next superintendent should

possess? You may select only two.



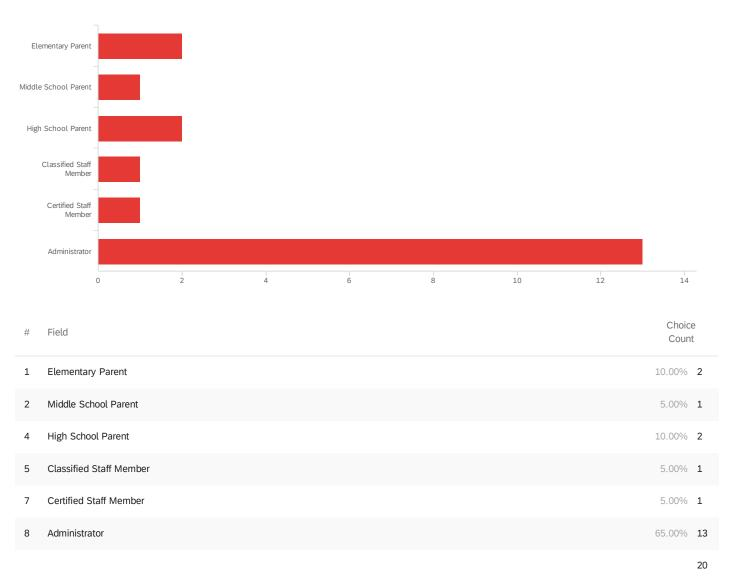
1 Ability to Lead District in Strategic Planning

#	Field	Choice C	Count
2	Ability to Motivate Others	14.66%	28
3	Budgetary Skills and Knowledge	17.80%	34
4	Facility Skills	0.52%	1
5	Grant Writing Skills	3.14%	6
6	Human Relations Skills	9.95%	19
7	Instructional Leadership (Curriculum, Instruction, and Assessment)	13.09%	25
8	Legal Knowledge	1.57%	3
9	Marketing Skills	2.62%	5
10	Political Savvy	0.52%	1
11	Public Relations Skills	10.47%	20
12	Referendum Skills	0.00%	0
13	Technology Skills	1.05%	2
14	Other	3.14%	6
			191

### Administrators

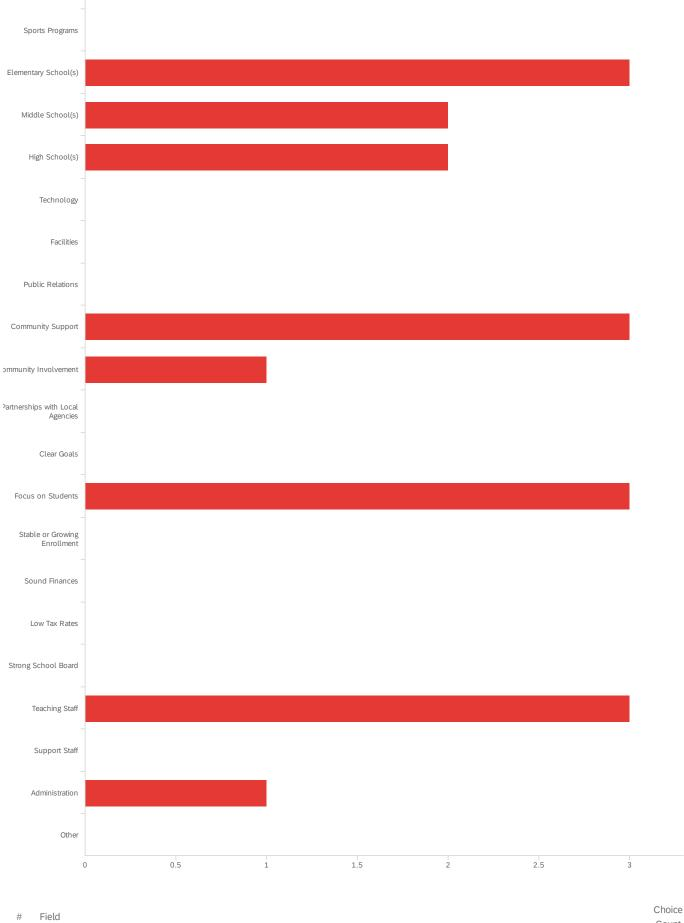
MSD of North Posey County November 8, 2023 9:04 AM EST

#### QID13 - Select all that apply.





A - What are the strengths of your district? Please select your top three choices.

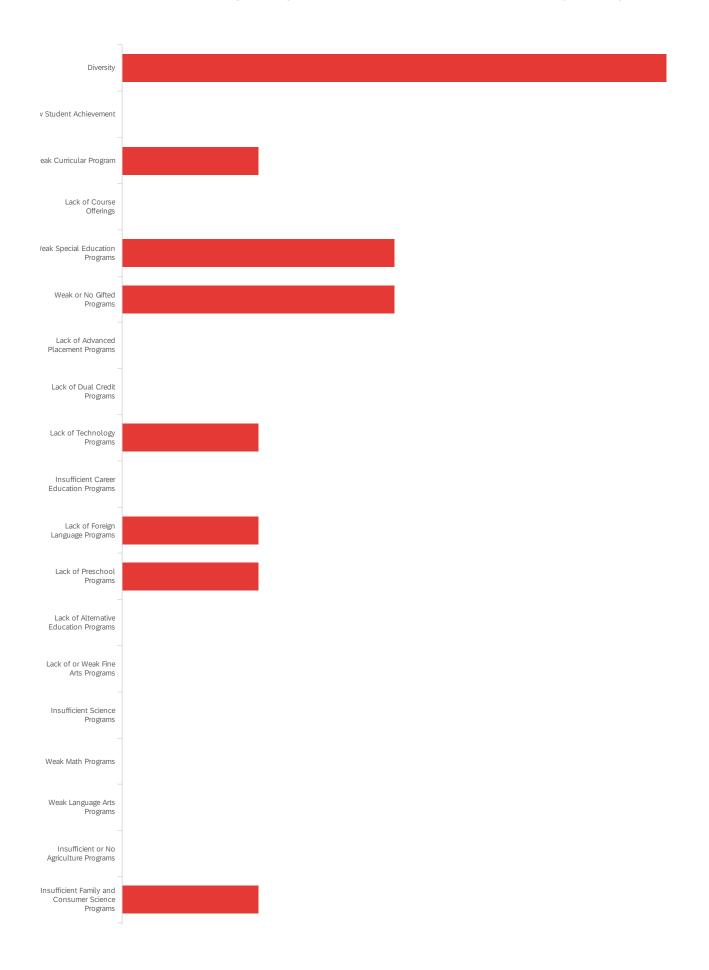


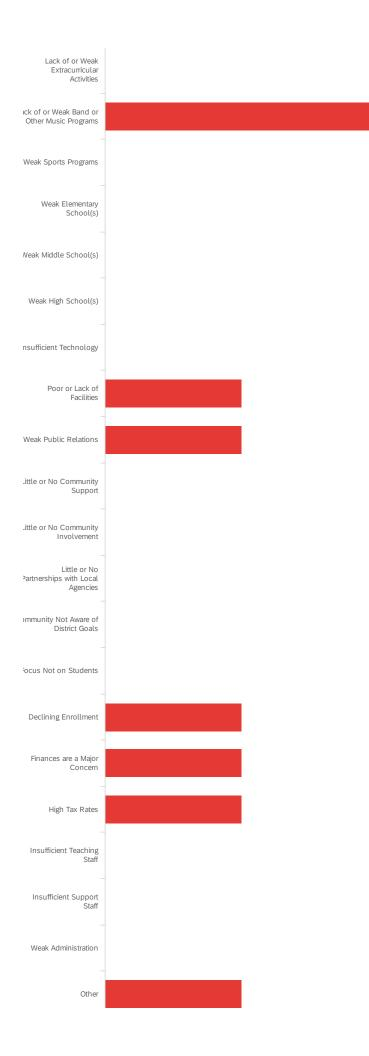
Count

<ul> <li>1 Diversity</li> <li>2 Student Achievement</li> <li>3 Curricular Program</li> <li>4 Course Offerings</li> <li>5 Special Education Programs</li> <li>6 Gifted Programs</li> <li>7 Advanced Placement Programs</li> <li>9 Technology Programs</li> <li>10 Career Education Programs</li> <li>11 Foreign Language Programs</li> </ul>	0.00%       0         4.17%       1         0.00%       0         4.17%       1         4.17%       1         0.00%       0         0.00%       0         0.00%       0         0.00%       0         0.00%       0         0.00%       0
<ul> <li>3 Curricular Program</li> <li>4 Course Offerings</li> <li>5 Special Education Programs</li> <li>6 Gifted Programs</li> <li>7 Advanced Placement Programs</li> <li>9 Dual Credit Programs</li> <li>10 Career Education Programs</li> </ul>	0.00%       0         4.17%       1         4.17%       1         0.00%       0         0.00%       0         0.00%       0
<ul> <li>4 Course Offerings</li> <li>5 Special Education Programs</li> <li>6 Gifted Programs</li> <li>7 Advanced Placement Programs</li> <li>8 Dual Credit Programs</li> <li>9 Technology Programs</li> <li>10 Career Education Programs</li> </ul>	4.17%       1         4.17%       1         0.00%       0         0.00%       0         0.00%       0
<ul> <li>Special Education Programs</li> <li>Gifted Programs</li> <li>Advanced Placement Programs</li> <li>Dual Credit Programs</li> <li>fechnology Programs</li> <li>Career Education Programs</li> </ul>	4.17%     1       0.00%     0       0.00%     0       0.00%     0
<ul> <li>Gifted Programs</li> <li>Advanced Placement Programs</li> <li>Dual Credit Programs</li> <li>Technology Programs</li> <li>Career Education Programs</li> </ul>	0.00% 0 0.00% 0
<ul> <li>Advanced Placement Programs</li> <li>Dual Credit Programs</li> <li>Technology Programs</li> <li>Career Education Programs</li> </ul>	0.00% <b>0</b>
<ul> <li>8 Dual Credit Programs</li> <li>9 Technology Programs</li> <li>10 Career Education Programs</li> </ul>	0.00% <b>0</b>
9     Technology Programs       10     Career Education Programs	
10 Career Education Programs	0.00% <b>0</b>
11 Foreign Language Programs	4.17% <b>1</b>
	0.00% <b>0</b>
12 Pre-school Programs	0.00% <b>0</b>
13 Alternative Education Programs	0.00% <b>0</b>
14 Fine Arts Programs	0.00% <b>0</b>
15 Science Programs	0.00% <b>0</b>
16 Math Programs	0.00% <b>0</b>
17 Language Arts Programs	0.00% <b>0</b>
18 Agriculture Programs	8.33% <b>2</b>
19 Family and Consumer Science Programs	0.00% <b>0</b>
20 Extracurricular Activities	0.00% <b>0</b>
21 Band or Other Music Programs	0.00% <b>0</b>
22 Sports Programs	0.00% <b>0</b>
23 Elementary School(s)	12.50% <b>3</b>
24 Middle School(s)	8.33% <b>2</b>
25 High School(s)	8.33% <b>2</b>
26 Technology	0.00% <b>0</b>
27 Facilities	0.00% <b>0</b>
28 Public Relations	

#	Field	Choice Count	
29	Community Support	12.50%	3
30	Community Involvement	4.17%	1
31	Partnerships with Local Agencies	0.00%	0
32	Clear Goals	0.00%	0
33	Focus on Students	12.50%	3
34	Stable or Growing Enrollment	0.00%	0
35	Sound Finances	0.00%	0
36	Low Tax Rates	0.00%	0
37	Strong School Board	0.00%	0
38	Teaching Staff	12.50%	3
39	Support Staff	0.00%	0
40	Administration	4.17%	1
41	Other	0.00%	0
			24
	Showing rows 1 - 42 of 42		

B - What are the challenges of your school district? Please select your top three choices.



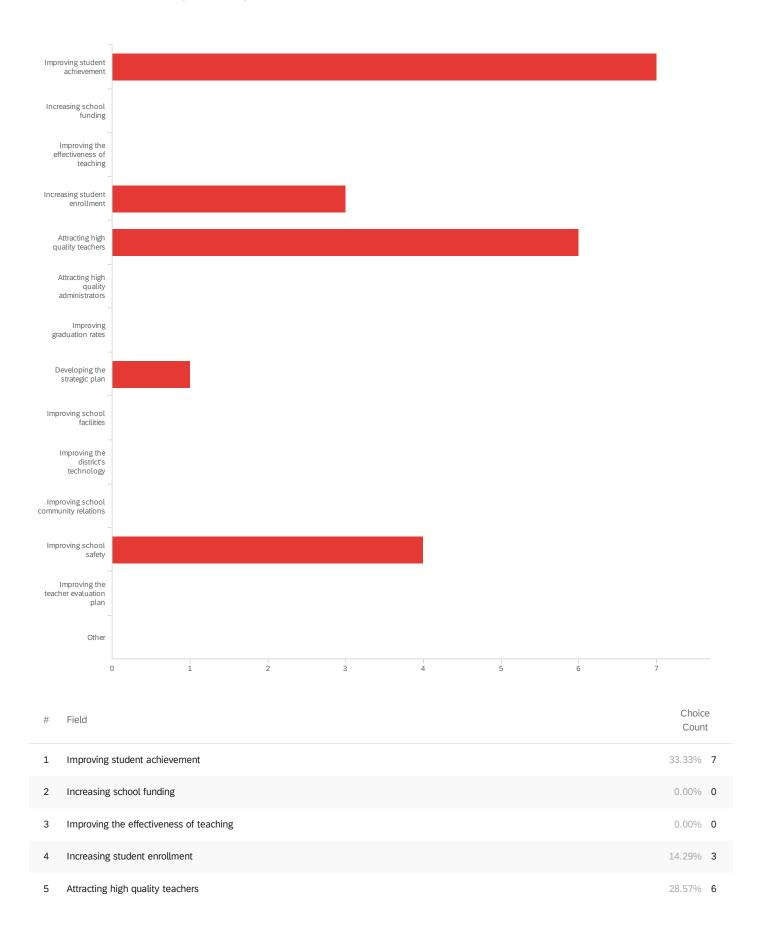


	– Aicro-managing School Board									
--	-------------------------------------	--	--	--	--	--	--	--	--	--

#	Field	Choice Count
1	Diversity	18.18% <b>4</b>
2	Low Student Achievement	0.00% <b>0</b>
3	Weak Curricular Program	4.55% <b>1</b>
4	Lack of Course Offerings	0.00% <b>0</b>
5	Weak Special Education Programs	9.09% 2
6	Weak or No Gifted Programs	9.09% <b>2</b>
7	Lack of Advanced Placement Programs	0.00% <b>0</b>
8	Lack of Dual Credit Programs	0.00% <b>0</b>
9	Lack of Technology Programs	4.55% <b>1</b>
10	Insufficient Career Education Programs	0.00% <b>0</b>
11	Lack of Foreign Language Programs	4.55% <b>1</b>
12	Lack of Preschool Programs	4.55% <b>1</b>
13	Lack of Alternative Education Programs	0.00% <b>0</b>
14	Lack of or Weak Fine Arts Programs	0.00% <b>0</b>
15	Insufficient Science Programs	0.00% <b>0</b>
16	Weak Math Programs	0.00% <b>0</b>
17	Weak Language Arts Programs	0.00% <b>0</b>
18	Insufficient or No Agriculture Programs	0.00% <b>0</b>
19	Insufficient Family and Consumer Science Programs	4.55% <b>1</b>
20	Lack of or Weak Extracurricular Activities	0.00% <b>0</b>
21	Lack of or Weak Band or Other Music Programs	9.09% 2
22	Weak Sports Programs	0.00% <b>0</b>
23	Weak Elementary School(s)	0.00% <b>0</b>
24	Weak Middle School(s)	0.00% <b>0</b>
25	Weak High School(s)	0.00% <b>0</b>

#	Field	Choi Cou	
26	Insufficient Technology	0.00%	0
27	Poor or Lack of Facilities	4.55%	1
28	Weak Public Relations	4.55%	1
29	Little or No Community Support	0.00%	0
30	Little or No Community Involvement	0.00%	0
31	Little or No Partnerships with Local Agencies	0.00%	0
32	Community Not Aware of District Goals	0.00%	0
33	Focus Not on Students	0.00%	0
34	Declining Enrollment	4.55%	1
35	Finances are a Major Concern	4.55%	1
36	High Tax Rates	4.55%	1
37	Insufficient Teaching Staff	0.00%	0
38	Insufficient Support Staff	0.00%	0
39	Weak Administration	0.00%	0
40	Other	4.55%	1
41	Micro-managing School Board	4.55%	1
			22
	Showing rows 1 42 of 42		

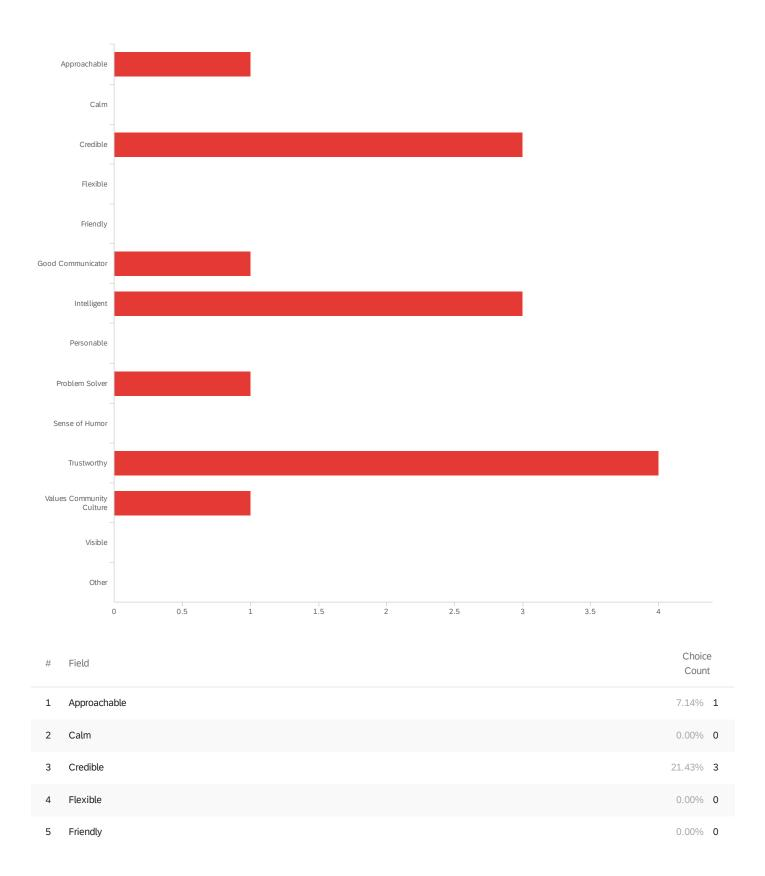
C - What are the top three priorities for the school district?



#	Field	Choic Coun	
6	Attracting high quality administrators	0.00%	0
7	Improving graduation rates	0.00%	0
8	Developing the strategic plan	4.76%	1
9	Improving school facilities	0.00%	0
10	Improving the district's technology	0.00%	0
11	Improving school community relations	0.00%	0
12	Improving school safety	19.05%	4
13	Improving the teacher evaluation plan	0.00%	0
14	Other	0.00%	0
			21

D - What are the two most important personal characteristics the next superintendent

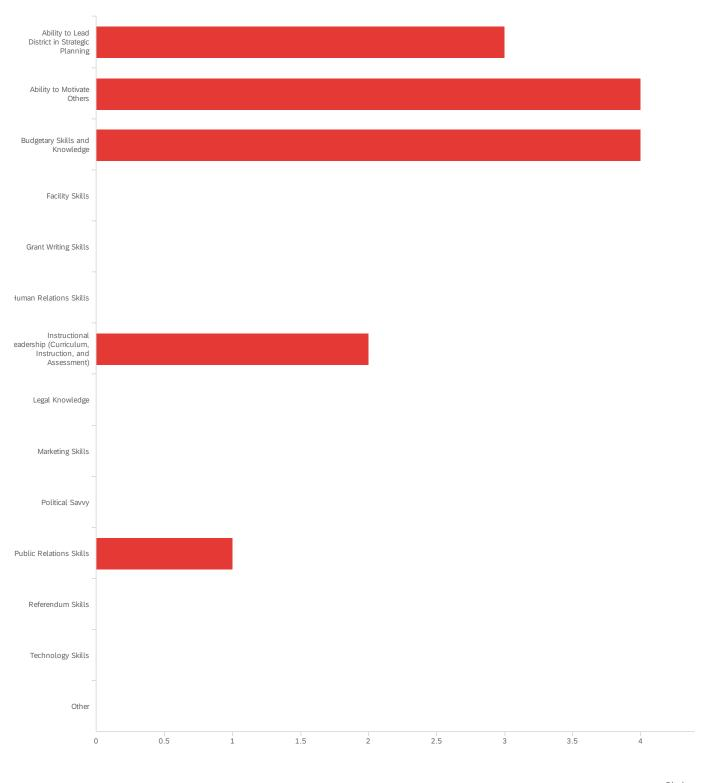
should possess? You may select only two.



#	Field	Choice Count	
6	Good Communicator	7.14%	1
7	Intelligent	21.43%	3
8	Personable	0.00%	0
9	Problem Solver	7.14%	1
10	Sense of Humor	0.00%	0
11	Trustworthy	28.57%	4
12	Values Community Culture	7.14%	1
13	Visible	0.00%	0
14	Other	0.00%	0
			14

F - What are the two most important professional skills the next superintendent should

possess? You may select only two.



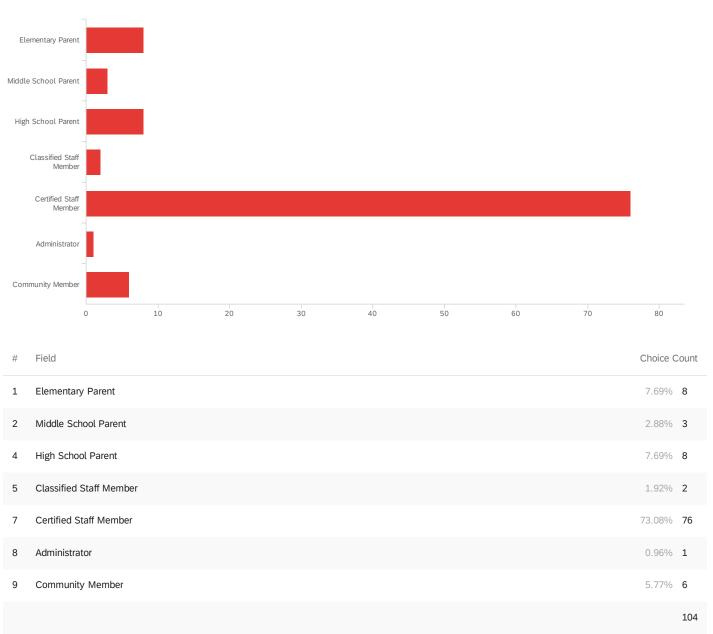
# Field

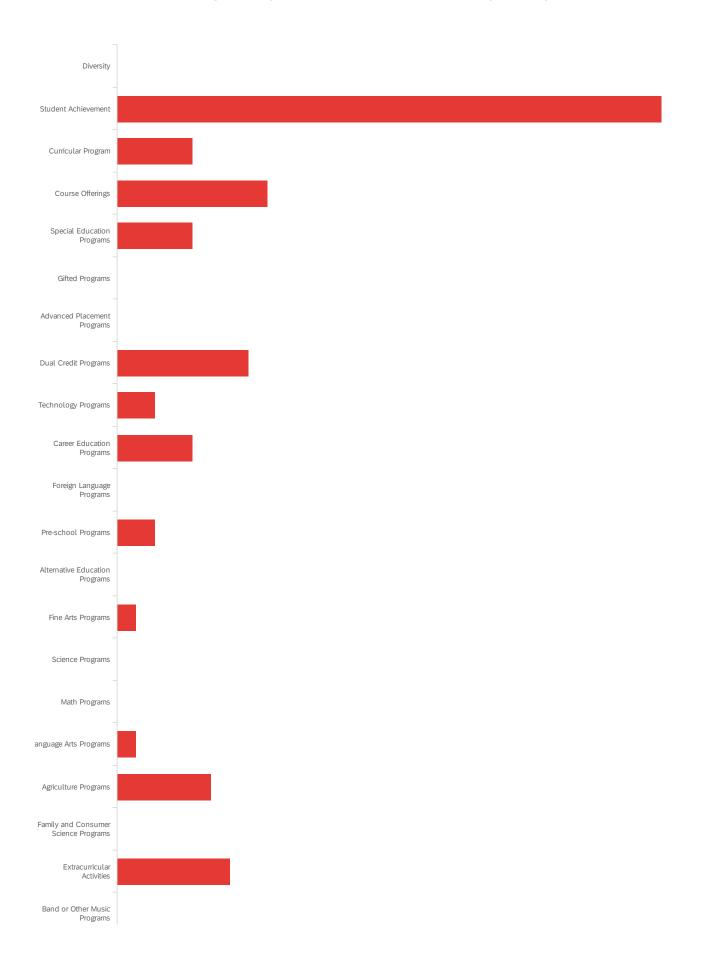
#	Field	Choic Coun	
1	Ability to Lead District in Strategic Planning	21.43%	3
2	Ability to Motivate Others	28.57%	4
3	Budgetary Skills and Knowledge	28.57%	4
4	Facility Skills	0.00%	0
5	Grant Writing Skills	0.00%	0
6	Human Relations Skills	0.00%	0
7	Instructional Leadership (Curriculum, Instruction, and Assessment)	14.29%	2
8	Legal Knowledge	0.00%	0
9	Marketing Skills	0.00%	0
10	Political Savvy	0.00%	0
11	Public Relations Skills	7.14%	1
12	Referendum Skills	0.00%	0
13	Technology Skills	0.00%	0
14	Other	0.00%	0
			14

# **Certified Staff Members**

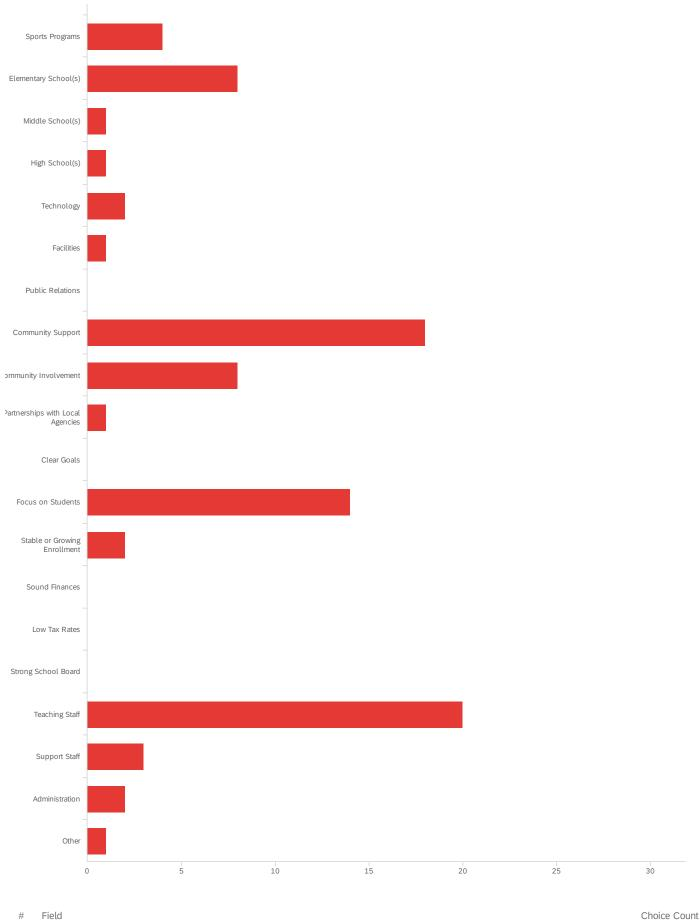
MSD of North Posey County November 8, 2023 9:07 AM EST

#### QID13 - Select all that apply.





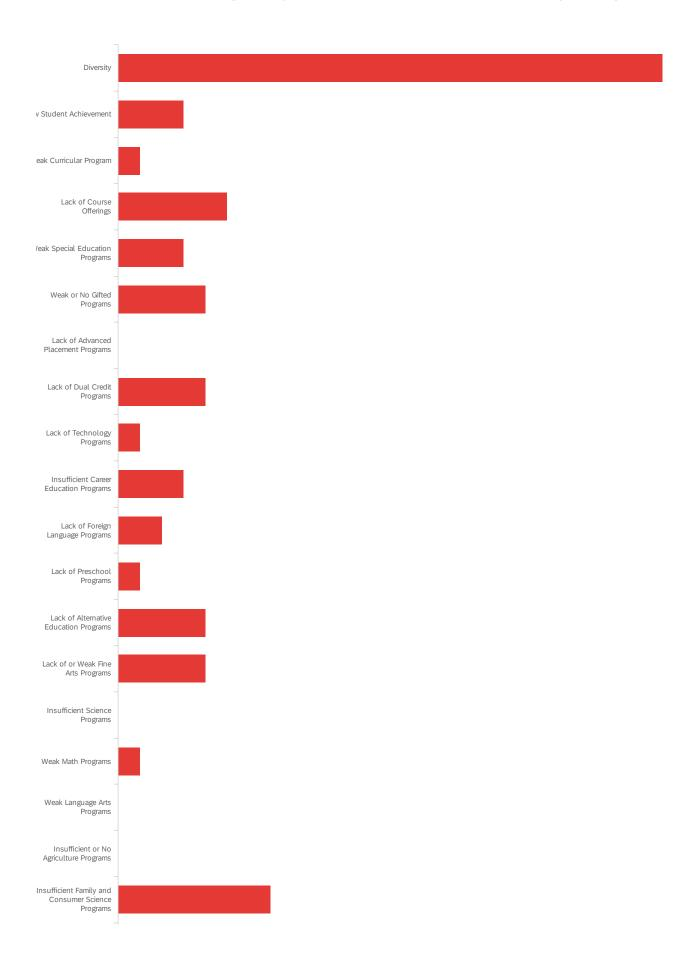
A - What are the strengths of your district? Please select your top three choices.

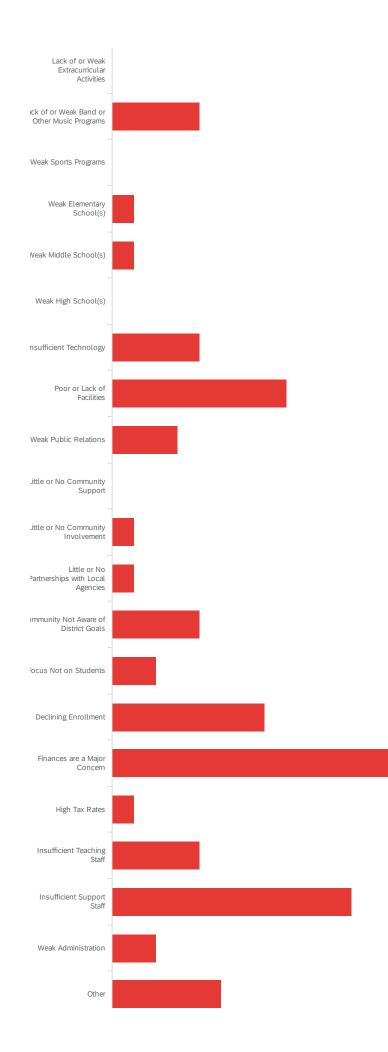


#	Field	Choice C	Count
1	Diversity	0.00%	0
2	Student Achievement	18.24%	29
3	Curricular Program	2.52%	4
4	Course Offerings	5.03%	8
5	Special Education Programs	2.52%	4
6	Gifted Programs	0.00%	0
7	Advanced Placement Programs	0.00%	0
8	Dual Credit Programs	4.40%	7
9	Technology Programs	1.26%	2
10	Career Education Programs	2.52%	4
11	Foreign Language Programs	0.00%	0
12	Pre-school Programs	1.26%	2
13	Alternative Education Programs	0.00%	0
14	Fine Arts Programs	0.63%	1
15	Science Programs	0.00%	0
16	Math Programs	0.00%	0
17	Language Arts Programs	0.63%	1
18	Agriculture Programs	3.14%	5
19	Family and Consumer Science Programs	0.00%	0
20	Extracurricular Activities	3.77%	6
21	Band or Other Music Programs	0.00%	0
22	Sports Programs	2.52%	4
23	Elementary School(s)	5.03%	8
24	Middle School(s)	0.63%	1
25	High School(s)	0.63%	1
26	Technology	1.26%	2
27	Facilities	0.63%	1
28	Public Relations	0.00%	0

#	Field	Choice C	Count
29	Community Support	11.32%	18
30	Community Involvement	5.03%	8
31	Partnerships with Local Agencies	0.63%	1
32	Clear Goals	0.00%	0
33	Focus on Students	8.81%	14
34	Stable or Growing Enrollment	1.26%	2
35	Sound Finances	0.00%	0
36	Low Tax Rates	0.00%	0
37	Strong School Board	0.00%	0
38	Teaching Staff	12.58%	20
39	Support Staff	1.89%	3
40	Administration	1.26%	2
41	Other	0.63%	1
			159
	Showing rows $1 - 42$ of $42$		

B - What are the challenges of your school district? Please select your top three choices.

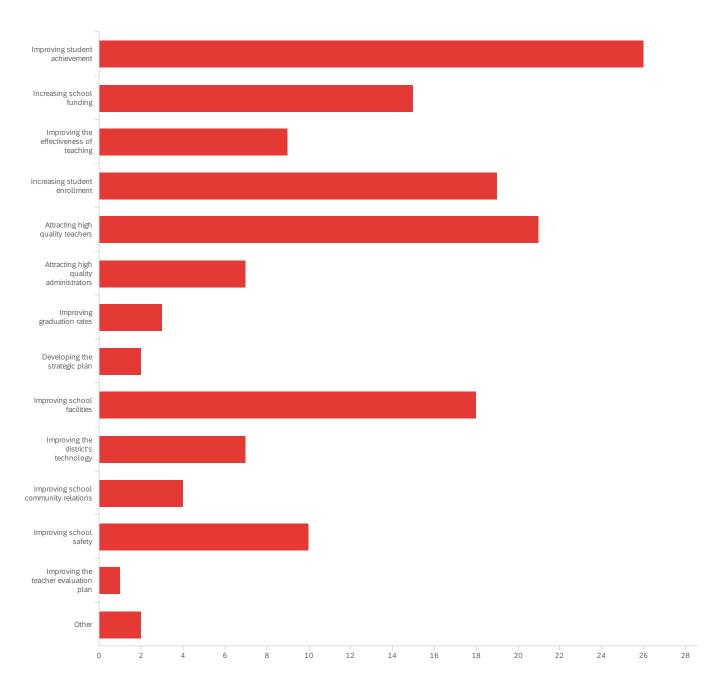




۔ ۸icro-managing School Board															
	0	2	4	6	8	10	12	14	16	18	20	22	24	26	

#	Field	Choice C	Count
1	Diversity	17.24%	25
2	Low Student Achievement	2.07%	3
3	Weak Curricular Program	0.69%	1
4	Lack of Course Offerings	3.45%	5
5	Weak Special Education Programs	2.07%	3
6	Weak or No Gifted Programs	2.76%	4
7	Lack of Advanced Placement Programs	0.00%	0
8	Lack of Dual Credit Programs	2.76%	4
9	Lack of Technology Programs	0.69%	1
10	Insufficient Career Education Programs	2.07%	3
11	Lack of Foreign Language Programs	1.38%	2
12	Lack of Preschool Programs	0.69%	1
13	Lack of Alternative Education Programs	2.76%	4
14	Lack of or Weak Fine Arts Programs	2.76%	4
15	Insufficient Science Programs	0.00%	0
16	Weak Math Programs	0.69%	1
17	Weak Language Arts Programs	0.00%	0
18	Insufficient or No Agriculture Programs	0.00%	0
19	Insufficient Family and Consumer Science Programs	4.83%	7
20	Lack of or Weak Extracurricular Activities	0.00%	0
21	Lack of or Weak Band or Other Music Programs	2.76%	4
22	Weak Sports Programs	0.00%	0
23	Weak Elementary School(s)	0.69%	1
24	Weak Middle School(s)	0.69%	1
25	Weak High School(s)	0.00%	0

#	Field	Choice C	Count
26	Insufficient Technology	2.76%	4
27	Poor or Lack of Facilities	5.52%	8
28	Weak Public Relations	2.07%	3
29	Little or No Community Support	0.00%	0
30	Little or No Community Involvement	0.69%	1
31	Little or No Partnerships with Local Agencies	0.69%	1
32	Community Not Aware of District Goals	2.76%	4
33	Focus Not on Students	1.38%	2
34	Declining Enrollment	4.83%	7
35	Finances are a Major Concern	9.66%	14
36	High Tax Rates	0.69%	1
37	Insufficient Teaching Staff	2.76%	4
38	Insufficient Support Staff	7.59%	11
39	Weak Administration	1.38%	2
40	Other	3.45%	5
41	Micro-managing School Board	2.76%	4
			145



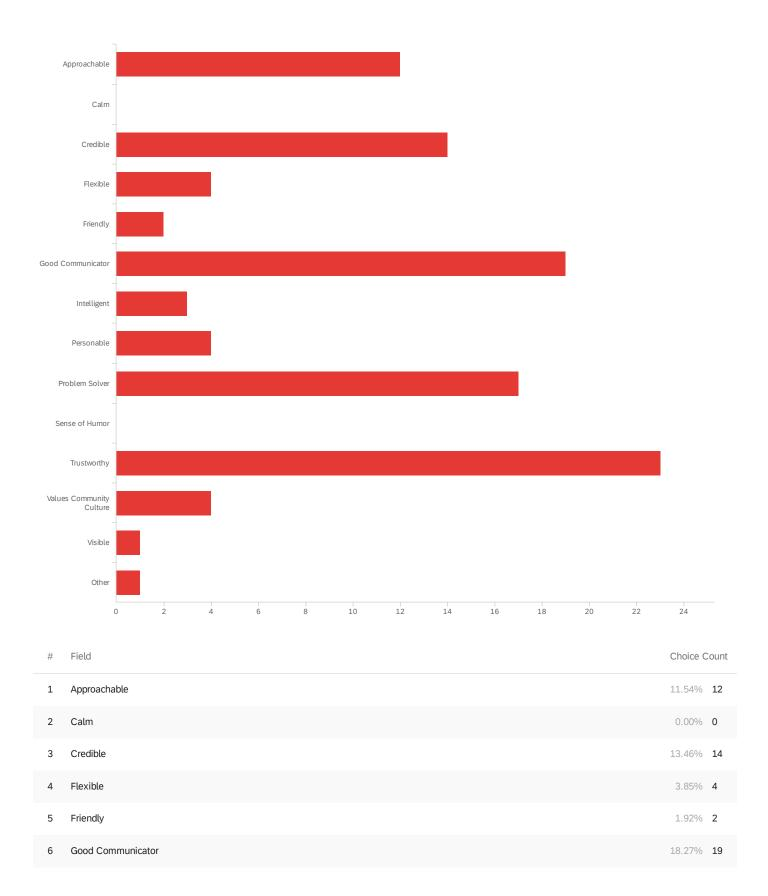
C - What are the top three priorities for the school district?

#	Field	Choice Co	ount
1	Improving student achievement	18.06%	26
2	Increasing school funding	10.42%	15
3	Improving the effectiveness of teaching	6.25%	9
4	Increasing student enrollment	13.19%	19
5	Attracting high quality teachers	14.58%	21
6	Attracting high quality administrators	4.86%	7

#	Field	Choice C	Count
7	Improving graduation rates	2.08%	3
8	Developing the strategic plan	1.39%	2
9	Improving school facilities	12.50%	18
10	Improving the district's technology	4.86%	7
11	Improving school community relations	2.78%	4
12	Improving school safety	6.94%	10
13	Improving the teacher evaluation plan	0.69%	1
14	Other	1.39%	2
			144

D - What are the two most important personal characteristics the next superintendent

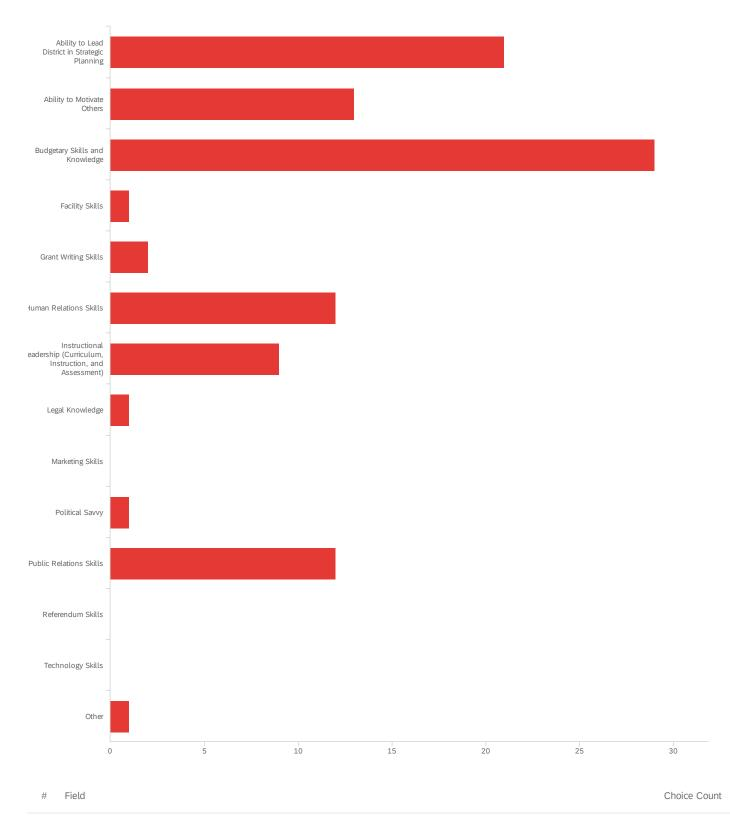
should possess? You may select only two.



#	Field	Choice (	Count
7	Intelligent	2.88%	3
8	Personable	3.85%	4
9	Problem Solver	16.35%	17
10	Sense of Humor	0.00%	0
11	Trustworthy	22.12%	23
12	Values Community Culture	3.85%	4
13	Visible	0.96%	1
14	Other	0.96%	1
			104

F - What are the two most important professional skills the next superintendent should

possess? You may select only two.



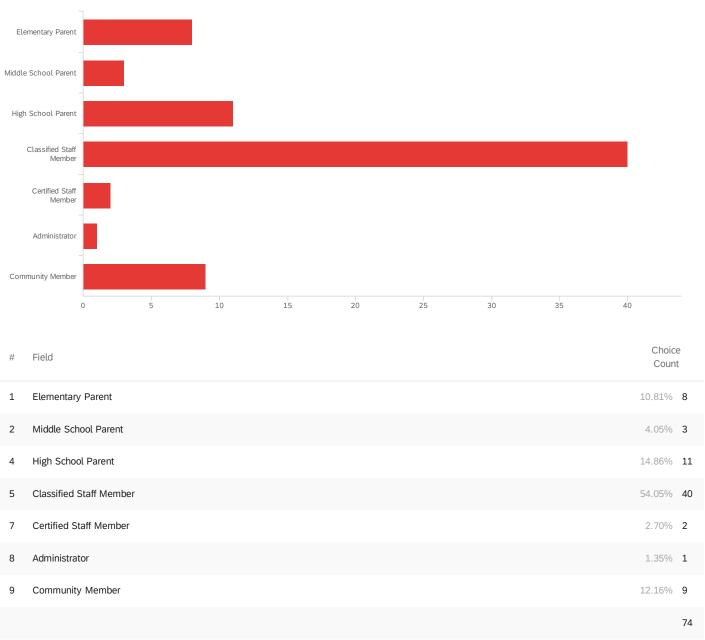
1 Ability to Lead District in Strategic Planning

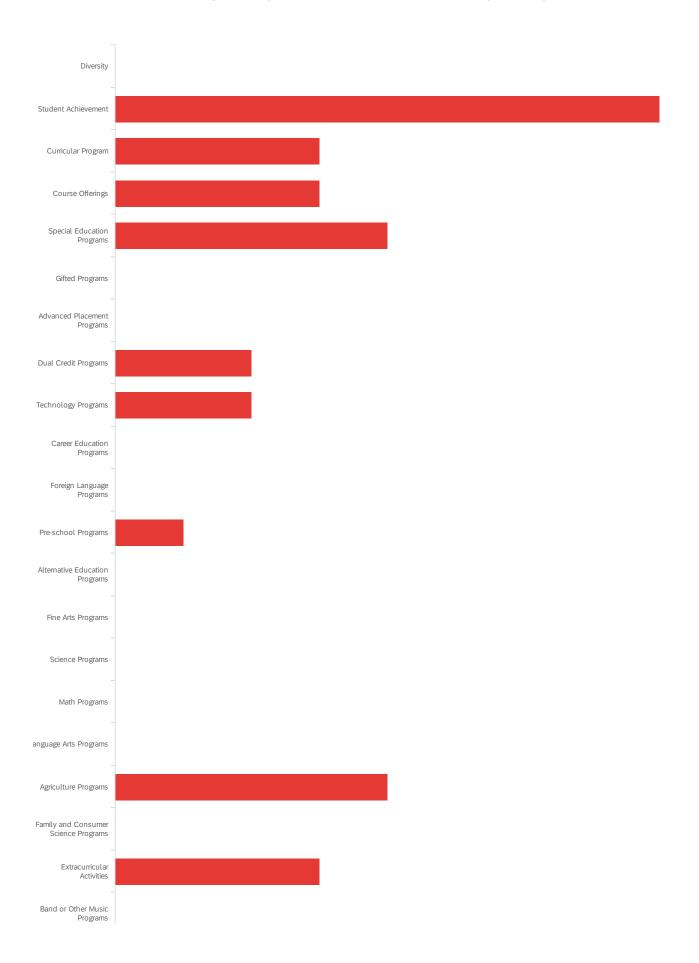
#	Field	Choice C	Count
2	Ability to Motivate Others	12.75%	13
3	Budgetary Skills and Knowledge	28.43%	29
4	Facility Skills	0.98%	1
5	Grant Writing Skills	1.96%	2
6	Human Relations Skills	11.76%	12
7	Instructional Leadership (Curriculum, Instruction, and Assessment)	8.82%	9
8	Legal Knowledge	0.98%	1
9	Marketing Skills	0.00%	0
10	Political Savvy	0.98%	1
11	Public Relations Skills	11.76%	12
12	Referendum Skills	0.00%	0
13	Technology Skills	0.00%	0
14	Other	0.98%	1
			102

# **Classified Staff Members**

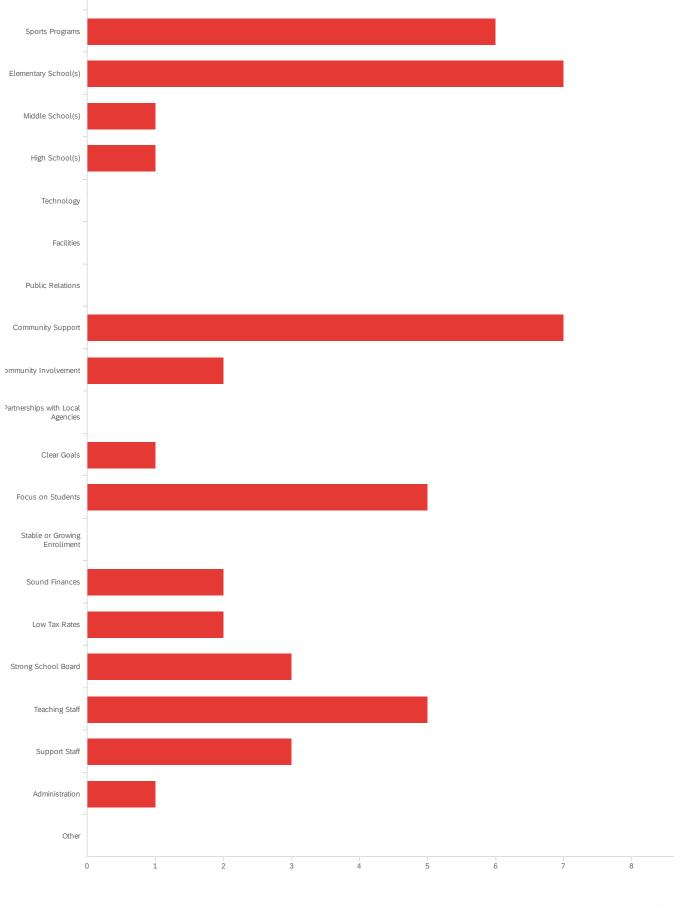
MSD of North Posey County November 8, 2023 9:11 AM EST

#### QID13 - Select all that apply.





### A - What are the strengths of your district? Please select your top three choices.



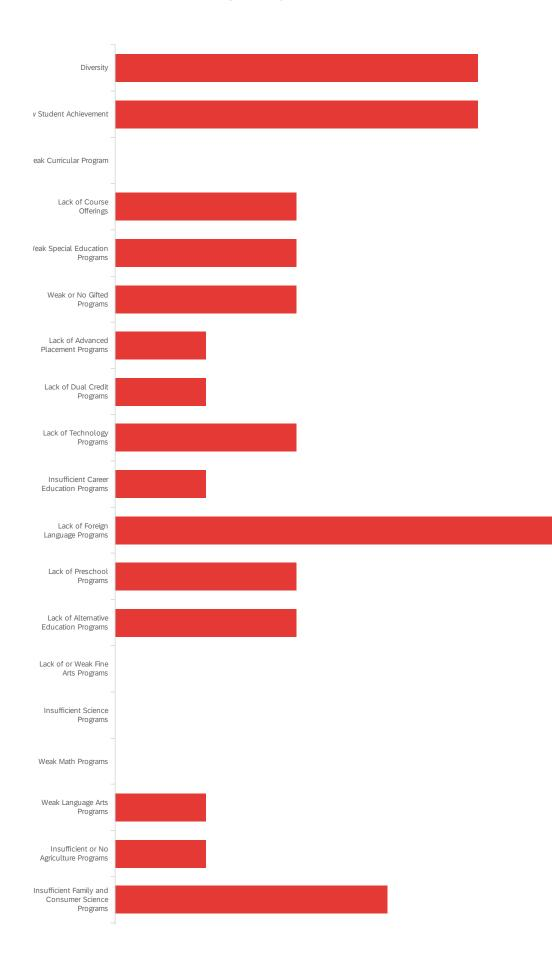


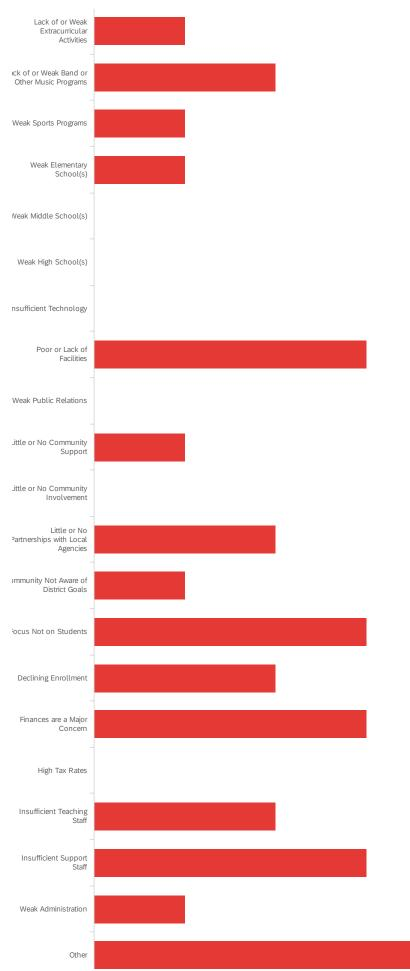
#	Field		oice ount	
1	Diversity	0.00	1%	0
2	Student Achievement	10.53	%	8
3	Curricular Program	3.95	%	3
4	Course Offerings	3.95	%	3
5	Special Education Programs	5.26	%	4
6	Gifted Programs	0.00	1%	0
7	Advanced Placement Programs	0.00	1%	0
8	Dual Credit Programs	2.63	%	2
9	Technology Programs	2.63	%	2
10	Career Education Programs	0.00	%	0
11	Foreign Language Programs	0.00	1%	0
12	Pre-school Programs	1.32	.%	1
13	Alternative Education Programs	0.00	%	0
14	Fine Arts Programs	0.00	%	0
15	Science Programs	0.00	%	0
16	Math Programs	0.00	%	0
17	Language Arts Programs	0.00	%	0
18	Agriculture Programs	5.26	%	4
19	Family and Consumer Science Programs	0.00	%	0
20	Extracurricular Activities	3.95	%	3
21	Band or Other Music Programs	0.00	%	0
22	Sports Programs	7.89	%	6
23	Elementary School(s)	9.21	.%	7
24	Middle School(s)	1.32	%	1
25	High School(s)	1.32	.%	1
26	Technology	0.00	%	0
27	Facilities	0.00	%	0
28	Public Relations	0.00	1%	0

#	Field	Choic Coun	
29	Community Support	9.21%	7
30	Community Involvement	2.63%	2
31	Partnerships with Local Agencies	0.00%	0
32	Clear Goals	1.32%	1
33	Focus on Students	6.58%	5
34	Stable or Growing Enrollment	0.00%	0
35	Sound Finances	2.63%	2
36	Low Tax Rates	2.63%	2
37	Strong School Board	3.95%	3
38	Teaching Staff	6.58%	5
39	Support Staff	3.95%	3
40	Administration	1.32%	1
41	Other	0.00%	0
			76
	Showing rows $1 - 42$ of $42$		

Showing rows 1 - 42 of 42

B - What are the challenges of your school district? Please select your top three choices.



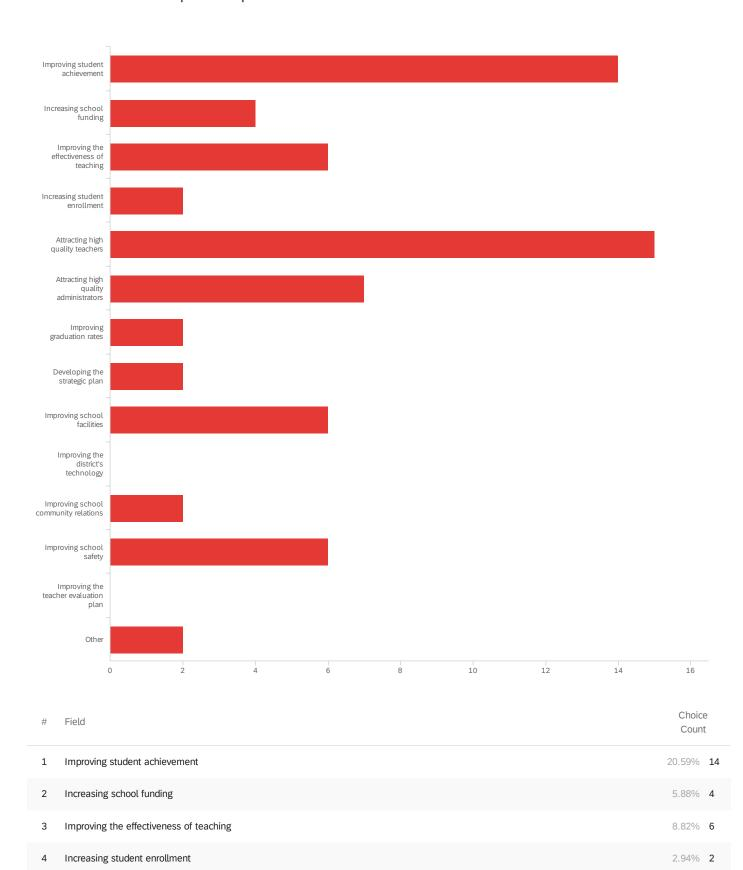


licro-managing School														
Aicro-managing School Board														
	0	0.5	1	1.5	2	2.5	3	3.5	4	4.5	5	5.5	6	6.5

#	Field	Choice Count	
1	Diversity	5.80%	4
2	Low Student Achievement	5.80%	4
3	Weak Curricular Program	0.00%	0
4	Lack of Course Offerings	2.90%	2
5	Weak Special Education Programs	2.90%	2
6	Weak or No Gifted Programs	2.90%	2
7	Lack of Advanced Placement Programs	1.45%	1
8	Lack of Dual Credit Programs	1.45%	1
9	Lack of Technology Programs	2.90%	2
10	Insufficient Career Education Programs	1.45%	1
11	Lack of Foreign Language Programs	7.25%	5
12	Lack of Preschool Programs	2.90%	2
13	Lack of Alternative Education Programs	2.90%	2
14	Lack of or Weak Fine Arts Programs	0.00%	0
15	Insufficient Science Programs	0.00%	0
16	Weak Math Programs	0.00%	0
17	Weak Language Arts Programs	1.45%	1
18	Insufficient or No Agriculture Programs	1.45%	1
19	Insufficient Family and Consumer Science Programs	4.35%	3
20	Lack of or Weak Extracurricular Activities	1.45%	1
21	Lack of or Weak Band or Other Music Programs	2.90%	2
22	Weak Sports Programs	1.45%	1
23	Weak Elementary School(s)	1.45%	1
24	Weak Middle School(s)	0.00%	0
25	Weak High School(s)	0.00%	0

#	Field	Cho Cou	
26	Insufficient Technology	0.00%	0
27	Poor or Lack of Facilities	4.35%	3
28	Weak Public Relations	0.00%	0
29	Little or No Community Support	1.45%	1
30	Little or No Community Involvement	0.00%	0
31	Little or No Partnerships with Local Agencies	2.90%	2
32	Community Not Aware of District Goals	1.45%	1
33	Focus Not on Students	4.35%	3
34	Declining Enrollment	2.90%	2
35	Finances are a Major Concern	4.35%	3
36	High Tax Rates	0.00%	0
37	Insufficient Teaching Staff	2.90%	2
38	Insufficient Support Staff	4.35%	3
39	Weak Administration	1.45%	1
40	Other	5.80%	4
41	Micro-managing School Board	8.70%	6
			69

Showing rows 1 - 42 of 42



C - What are the top three priorities for the school district?

5 Attracting high quality teachers

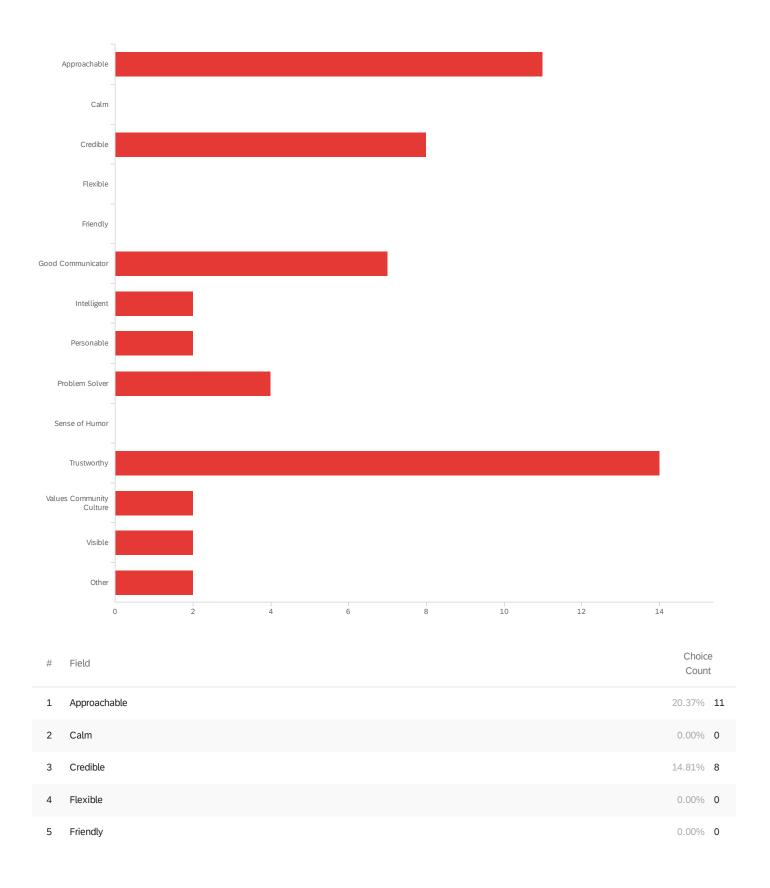
22.06% 15

#	Field	Choic Cour	
6	Attracting high quality administrators	10.29%	7
7	Improving graduation rates	2.94%	2
8	Developing the strategic plan	2.94%	2
9	Improving school facilities	8.82%	6
10	Improving the district's technology	0.00%	0
11	Improving school community relations	2.94%	2
12	Improving school safety	8.82%	6
13	Improving the teacher evaluation plan	0.00%	0
14	Other	2.94%	2
			68

Showing rows 1 - 15 of 15

D - What are the two most important personal characteristics the next superintendent

should possess? You may select only two.

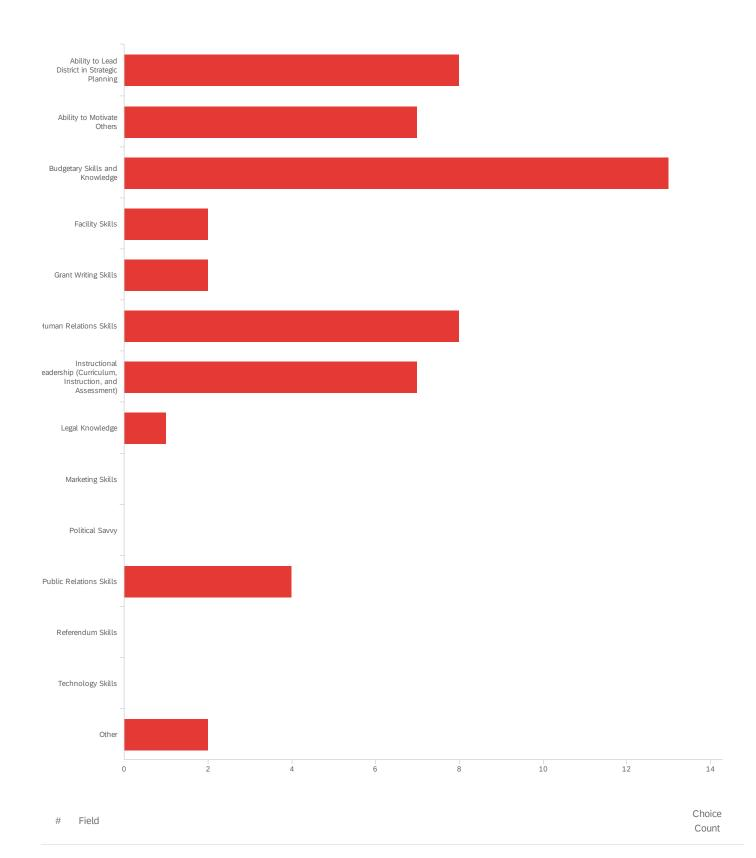


#	Field	Choic Coun	
6	Good Communicator	12.96%	7
7	Intelligent	3.70%	2
8	Personable	3.70%	2
9	Problem Solver	7.41%	4
10	Sense of Humor	0.00%	0
11	Trustworthy	25.93%	14
12	Values Community Culture	3.70%	2
13	Visible	3.70%	2
14	Other	3.70%	2
			54

Showing rows 1 - 15 of 15

F - What are the two most important professional skills the next superintendent should

possess? You may select only two.



#	Field	Choic Coun	
1	Ability to Lead District in Strategic Planning	14.81%	8
2	Ability to Motivate Others	12.96%	7
3	Budgetary Skills and Knowledge	24.07%	13
4	Facility Skills	3.70%	2
5	Grant Writing Skills	3.70%	2
6	Human Relations Skills	14.81%	8
7	Instructional Leadership (Curriculum, Instruction, and Assessment)	12.96%	7
8	Legal Knowledge	1.85%	1
9	Marketing Skills	0.00%	0
10	Political Savvy	0.00%	0
11	Public Relations Skills	7.41%	4
12	Referendum Skills	0.00%	0
13	Technology Skills	0.00%	0
14	Other	3.70%	2
			54

Showing rows 1 - 15 of 15